LIFCO

YEAR-END REPORT 2014 FEBRUARY 20, 2015

DISCLAIMER

Important information

This material (the "Material") has been prepared by Lifco AB (publ) ("Lifco") in good faith and for information purposes only. Unless otherwise stated, Lifco is the source of all data contained in the Material. All data contained herein is provided as of the date of this Material and is subject to change without notice.

This Material does not constitute or form part of, and should not be construed as, an offer or invitation for the sale or subscription of, or a solicitation of any offer to buy, any securities of Lifco, nor shall it or any part of it or the fact of its distribution form the basis of, or be relied on in connection with, any investment decision relating thereto, nor does it constitute a recommendation regarding the securities of Lifco.

This Material has not been examined, approved or registered by any regulatory authority. This Material does not constitute a prospectus for purposes of the Prospectus Directive (2003/71/EC), as amended, in whole or in part.

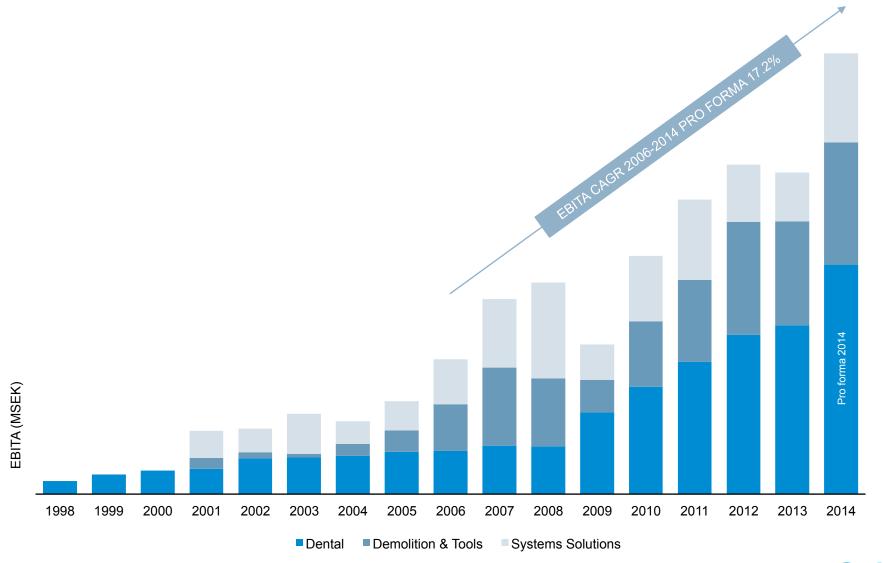
The transmission or distribution of this Material in certain jurisdictions may be restricted by law and persons into whose possession this Material comes should inform themselves of and observe any such restrictions.

This Material contains certain forward-looking statements and opinions. Forward-looking statements are based on current estimates and assumptions made according to the best of Lifco's knowledge. Such forward-looking statements are subject to risks, uncertainties, and other factors that could cause the actual results, including Lifco's cash flow, financial position and earnings, to differ materially from the results, or fail to meet expectations expressly or implicitly assumed or described in those statements or to turn out to be less favorable than the results expressly or implicitly assumed or described in those statements. In light of the risks, uncertainties and assumptions associated with forward-looking statements, it is possible that the future events mentioned in this Material may not occur.

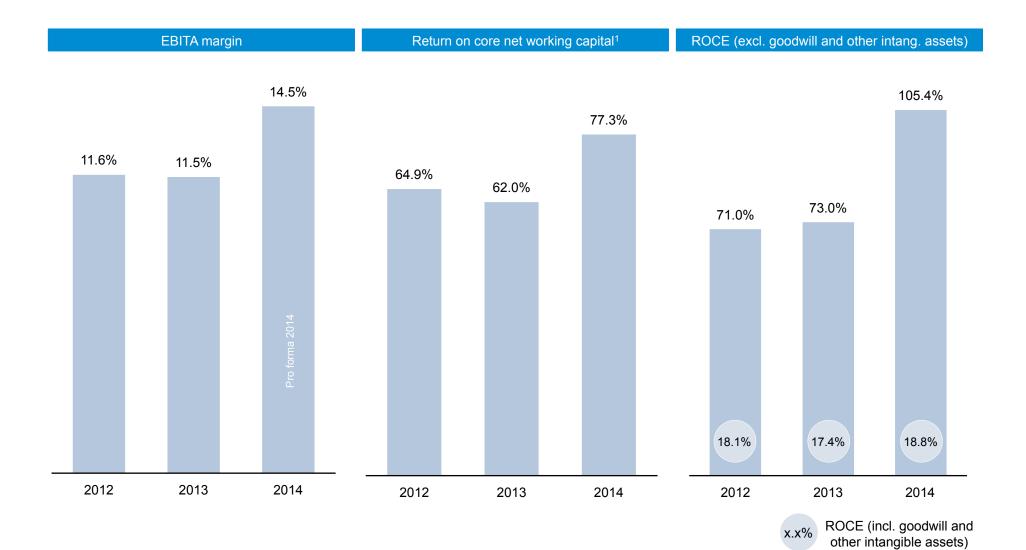
This Material includes industry and market data pertaining to Lifco's business and markets. If not otherwise stated, such information is based on Lifco's analysis of multiple sources. Lifco cannot give any assurances as to the accuracy of industry and market data contained in this Material that was extracted or derived from industry publications or reports. Business and market data are inherently predictive and subject to uncertainty and not necessarily reflective of actual market conditions.

The information in this Material has not been independently verified. No representation or warranty, express or implied, is made as to, and no reliance should be placed on, the fairness, accuracy or completeness of the information or opinions contained herein, and no liability whatsoever is accepted as to any errors, omissions or misstatements contained herein. None of Lifco, or any of its shareholders, or any of their respective subsidiary undertakings or affiliates or any of such person's directors, officers or employees, advisers or other representatives, accept any liability whatsoever (whether in negligence or otherwise) arising, directly or indirectly, from the use of this Material or otherwise arising in connection therewith. By receiving this Material and/or attending a presentation concerning the contents hereof you acknowledge that you will be solely responsible for your own assessment of Lifco and that you will conduct your own analysis and be solely responsible for forming your own view of the potential future performance of Lifco.

ONE TARGET: TO INCREASE PROFITS EVERY YEAR...



...WHILE MAINTAINING FOCUS ON CAPITAL EMPLOYED





ORGANISED IN THREE BUSINESS AREAS

LIFCO

Sales pro forma: 6,898 MSEK EBITA pro forma: 998 MSEK













Leading distributors of dental products in Nordics and Germany

Sales pro forma: 3,362 MSEK EBITA pro forma 575 MSEK % of EBITA¹
53%

Leading producers of demolition robots and attachments for excavators and cranes

Sales: 1,289 MSEK EBITA: 288 MSEK % of EBITA¹
27%

Wide range of leading systems solutions providers

Sales: 2,247 MSEK EBITA: 211 MSEK

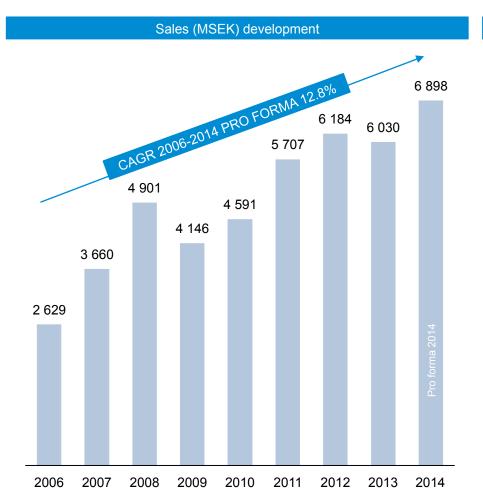
% of EBITA¹ 20%

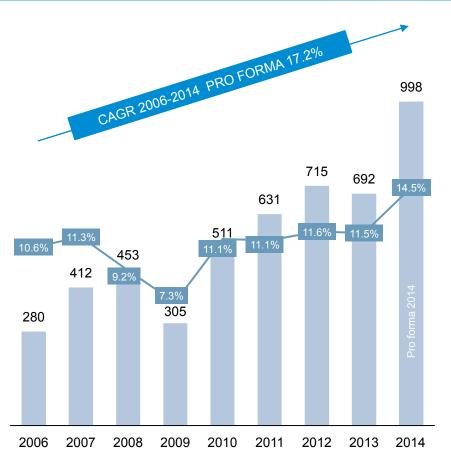


FINANCIALS 2014

GROUP	FY14	FY13	Change	Q414	Q413	Change
Net sales, MSEK	6,802	6,030	12.8%	1,901	1,678	13.3%
EBITA, MSEK	966	692	39.6%	273	211	29.2%
EBITA margin	14.2%	11.5%	2.7	14.4%	12.6%	1.8
DENTAL	FY14	FY13	Change	Q414	Q413	Change
Net sales, MSEK	3,266	2,826	15.6%	918	765	20.1%
EBITA, MSEK	543	399	36.3%	149	106	41.5%
EBITA margin	16.6%	14.1%	2.5	16.3%	13.8%	2.5
DEMOLITION & TOOLS	FY14	FY13	Change	Q414	Q413	Change
Net sales, MSEK	1,289	1,189	8.4%	354	314	12.9%
EBITA, MSEK	288	246	16.9%	92	68	35.1%
EBITA margin	22.3%	20.7%	1.6	25.9%	21.7%	4.2
SYSTEMS SOLUTIONS	FY14	FY13	Change	Q414	Q413	Change
Net sales, MSEK	2,247	2,014	11.5%	628	600	4.7%
EBITA, MSEK	211	115	82.9%	54	56	- 3.8%
EBITA margin	9.4%	5.7%	3.7	8.5%	9.3%	- 0.8

LIFCO GROUP FINANCIAL OVERVIEW

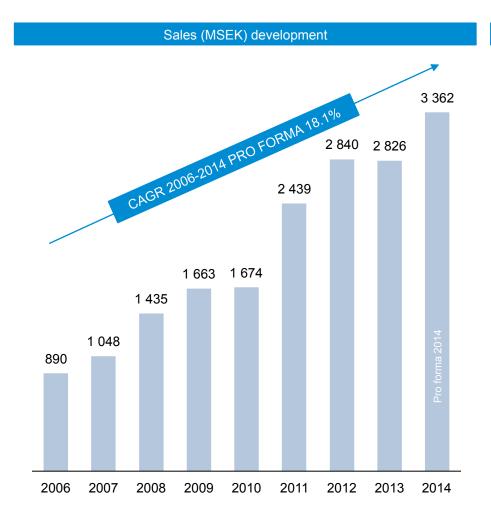


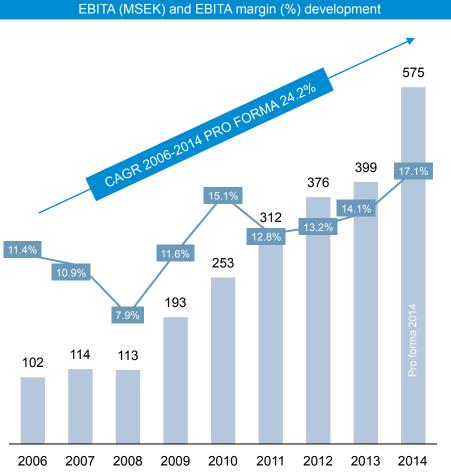


EBITA (MSEK) and EBITA margin (%) development

DENTAL FINANCIAL OVERVIEW

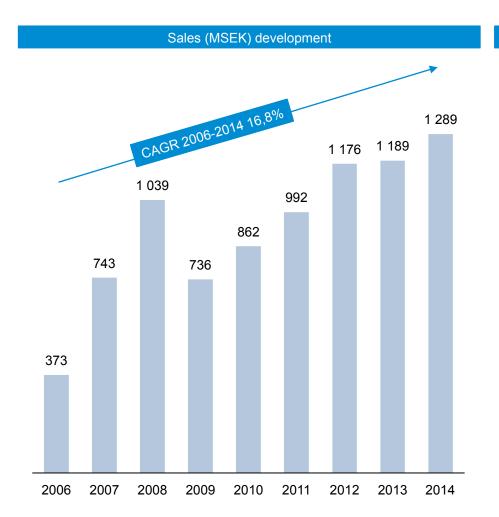


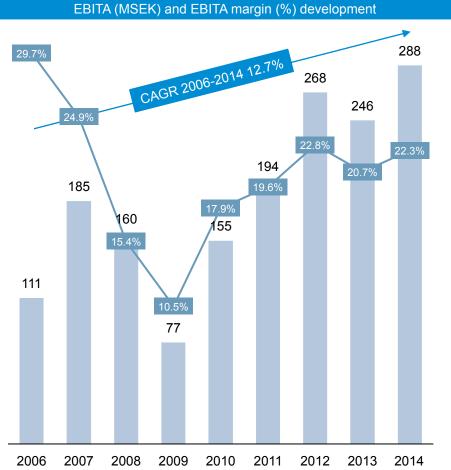




DEMOLITION & TOOLS FINANCIAL OVERVIEW

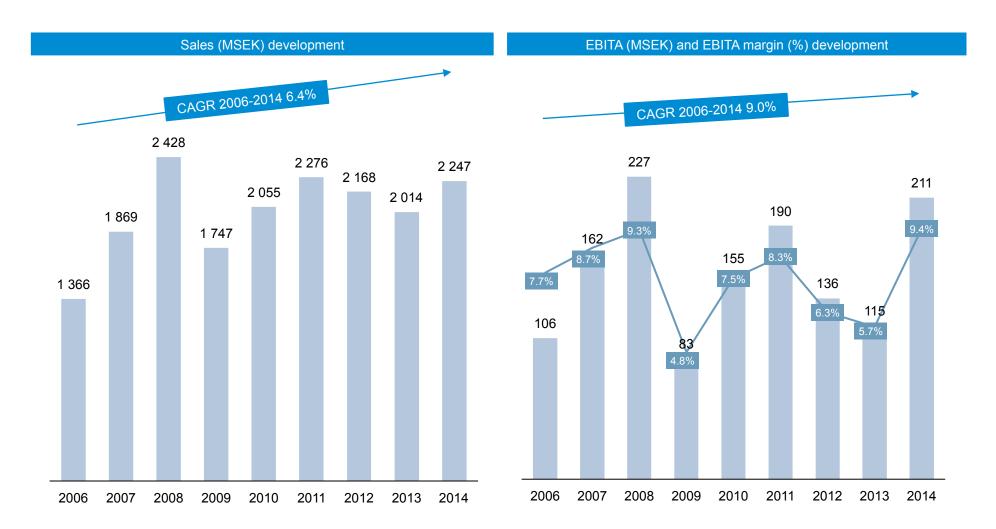




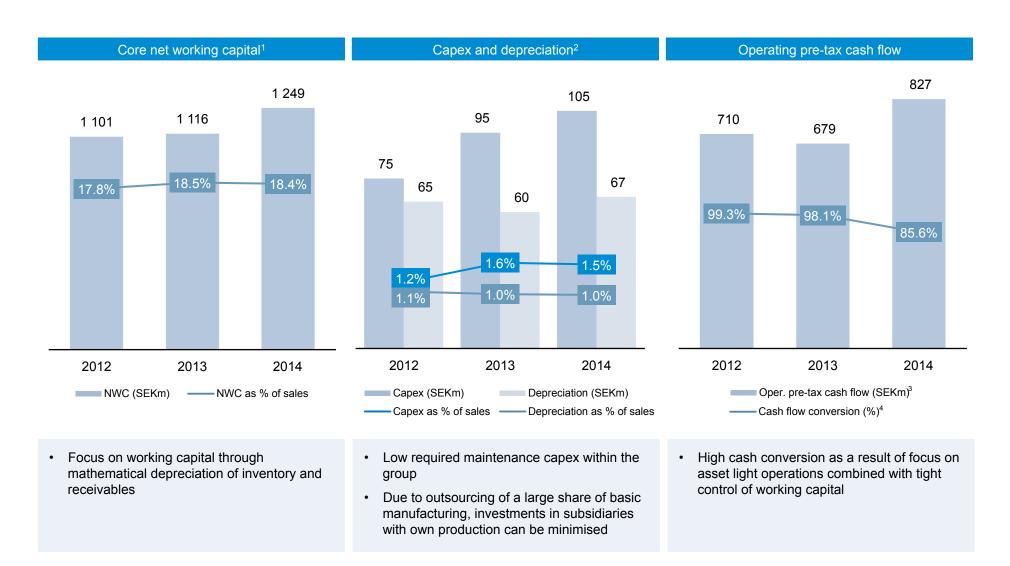


SYSTEMS SOLUTIONS FINANCIAL OVERVIEW





STRONG CASH FLOW GENERATION



Core net working capital defined as the sum of inventory and accounts receivable less accounts payable

Refers to investments in and depreciation of tangible fixed assets

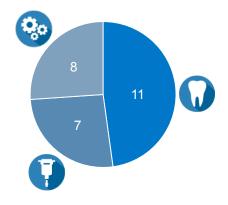
Operating pre-tax cash flow defined as EBITDA - change in NWC (according to cash flow statement) - investments in tangible fixed assets

Cash flow conversion defined as operating pre-tax cash flow divided by EBITA

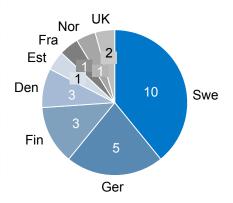
OVERVIEW OF ACQUISITIONS

Year	Company	Description	Туре	Country	Sales at acquisition
2006	Darda	Producer of attachments for demolition robots	Demolition & Tools	Germany	EUR 8m
	Dental Prime	Distributor of dental equipment and services	Dental	Finland	EUR 3m
	Elektronikprodukter i Järlåsa	Producer of high quality electronics	Systems Solutions	Sweden	SEK 30m
2007	Hekotek	Producer of sawmill equipment	Systems Solutions	Estonia	EUR 13m
	Kinshofer	Producer of tools for excavators and cranes	Demolition & Tools	Germany	EUR 66m
	Oriola Dental	Distributor of consumables and equipment	Dental	Finland	EUR 45m
	Plass Data Dental	Producer of IT-systems for dental clinics	Dental	Denmark	DKK 7m
	Proline	Relining of plumbing systems	Systems Solutions	Sweden	SEK 120m
	Safe Dental	IT services to dental clinics	Dental	Sweden	SEK 2m
	Zetterströms Rostfria	Producer of quality products in stainless steel	Systems Solutions	Sweden	SEK 50m
	Endomark	Distributor of consumables and equipment	Dental	Sweden	SEK 9m
2008	Tevo	Producer of interiors for vehicles	Systems Solutions	UK	GBP 8m
	XO Care Denmark A/S	Distributor of dental equipment and services	Dental	Denmark	DKK 77m
	Aponox	Producer of tools for excavators and cranes	Demolition & Tools	Finland	-
2009	Ellman Produkter	Distributor of consumables	Dental	Sweden	SEK 43m
	Interdental	Distributor of prosthetics	Dental	Norway	SEK 10m
2010	ATC	Distributor of Brokk machines	Demolition & Tools	France	EUR 5m
	EDP	Distributor of consumables and equipment	Dental	Germany	EUR 119m
2011	NETdental	Distributor of consumables	Dental	Germany	EUR 20m
	RF-System	Producer of tools for excavators and cranes	Demolition & Tools	Sweden	SEK 80m
	Wintech	Producer of high quality electronics	Systems Solutions	Sweden	SEK 125m
2012	Ahlberg Cameras	Producer of camera systems for the nuclear industry	Demolition & Tools	Sweden	SEK 73m
2014	MDH	Producer of dental prosthetics	Dental	Germany	EUR 44m
2015	Sanistål interior for vehicles	Producer of interiors for vehicles	Systems Solutions	Denmark	DKK 25m
	Auger Torque	Producer of earth drills	Demolition & Tools	UK	GBP 10 m
	Rapid Granulator	Manufacturer of granulators	Systems Solutions	Sweden	MSEK 300

Segment split - # of acquisitions



Country split - # of acquisitions





LIFCO GROUP BALANCE SHEET

Comments

- Equity injection by Carl Bennet AB of MSEK 500 at the end of September 2014
 - Proceeds will be used to repay existing debt
 - To create strong capital structure with room for further acquisition driven growth
- Net debt of MSEK 2,013 at December 31, 2014
 - Corresponding to a net debt/EBITDA ratio of approximately 1.9x

Balance sheet as at December 2014								
MSEK	2012	2013	2014					
Intangible fixed assets	3 016	3 047	4 677					
Tangible fixes assets	334	342	386					
Financial assets	33	46	54					
Inventory	753	758	823					
Accounts receivable	662	671	770					
Other receivable	193	163	188					
Cash and cash equivalents	402	442	536					
Total assets	5 392	5 468	7 434					
Shareholders' equity	2 153	2 382	3 473					
Interest-bearing liabilities	2 097	1 939	2 627					
Other liabilities and provisions	69	54	284					
Accounts payable	314	313	344					
Other short-term liabilities	760	779	706					
Total equity and liabilities	5 392	5 468	7 434					
Net debt	1 618	1 420	2 013					
Net debt/EBITDA	2,1x	1,9x	1,9x					
Capital employed excl. goodwill and other intang. assets	832	833	887					
ROCE excl. goodwill and other intangible assets	71,0%	73,0%	105,4%					
Capital employed incl. goodwill and other intang. assets	3 848	3 880	5 564					
ROCE incl. goodwill and other intangible assets	18,1%	17,4%	18,8%					

FINANCIAL TARGETS

Growth in EBITA

- Organic growth in EBITA in excess of GDP growth in relevant geographies
- · Acquisitions to add additional growth

EBITA/Capital employed¹

More than 50%

Net debt/EBITDA

• Normally in the range 2-3x

Dividend policy as % of net profit

Distribute 30-50% of net profit

MANAGEMENT AND CHAIRMAN



Fredrik Karlsson

Born: 1962

Education

- MSc in Engineering Physics (KTH Teknisk Fysik)
- MSc in Business Administration (HHS i Stockholm)

Experience

- Management Consultant at BCG 1988-1992
- President of Mercatura GmbH 1993-1998
- CEO of Lifco since 1998



Per Waldemarson

President Dental

Born: 1977 Education

MSc in Business
 Administration (HHS i Stockholm)

Experience

- Management Consultant at Bain & Co 2002-2006
- MD of Brokk 2006-2009
- President of the Dental business area since 2009



Therése Hoffman

CFO

Born: 1971 Education

 International Marketing (Mälardalens Högskola)

Experience

- CFO Nordenta 2007-2011
- CFO of Lifco since 2011



Carl Bennet

Chairman

Born: 1951

Other assignments

- Chairman and main owner of Getinge
- Chairman and main owner of Flanders
- Member of the Board of Holmen
- Member of the Board of LE Lundbergsföretagen

GROWTH OR PROFIT? PROFIT GROWTH!

LIFCO