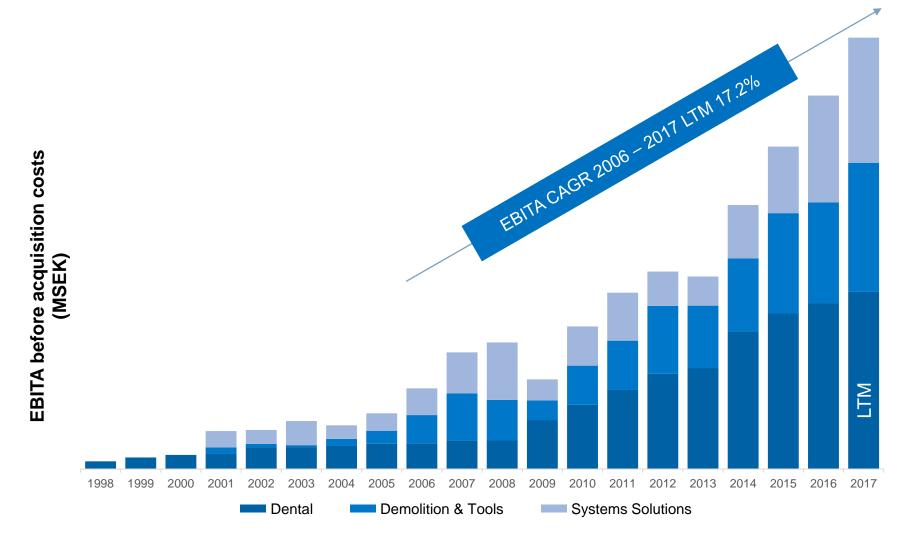


INTERIM REPORT JANUARY—SEPTEMBER 2017 26 OCTOBER 2017

ONE TARGET: TO INCREASE PROFITS EVERY YEAR



LIFCO 2

THE GROUP'S FINANCIAL PERFORMANCE

MSEK	Q317	Q316	Change	9M17	9M16	Change
Net sales	2,365	2,128	11.1%*	7,241	6,552	10.5%**
EBITA***	404	316	28.0%	1,222	997	22.6%
EBITA margin***	17.1%	14.8%	2.3	16.9%	15.2%	1.7
Profit before tax	332	277	19.9%	1,031	889	16.0%
Net profit for the period	254	208	22.4%	778	667	16.8%
Earnings per share	2.73	2.22	23.0%	8.40	7.18	17.0%
Return on capital employed	18.9%	19.1%	-0.2	18.9%	19.1%	-0.2
Return on capital employed, excl. goodwill	157%	136%	21.0	157%	136%	21.0

* Organic impact of 1.2% in Q317.

** Organic impact of 0.7% in 9M17.

*** Before acquisition costs.



THE BUSINESS AREAS' FINANCIAL PERFORMANCE

DENTAL						
MSEK	Q317	Q316	Change	9M17	9M16	Change
Net sales	848	804	5.5%	2,809	2,576	9.0%
EBITA*	155	144	7.1%	517	472	9.5%
EBITA margin*	18.2%	17.9%	0.3	18.4%	18.3%	0.1
DEMOLITION & TOOLS						
MSEK	Q317	Q316	Change	9M17	9M16	Change
Net sales	569	431	32.2%	1,627	1,284	26.7%
EBITA*	148	104	42.4%	409	297	37.8%
EBITA margin*	26.0%	24.1%	1.9	25.1%	23.1%	2.0
SYSTEMS SOLUTIONS						
MSEK	Q317	Q316	Change	9M17	9M16	Change
Net sales	948	893	6.0%	2,805	2,692	4.2%
EBITA*	123	88	40.9%	369	296	24.7%
EBITA margin*	13.1%	9.8%	3.3	13.2%	11.0%	2.2

* Before acquisition costs.



FINANCIAL PERFORMANCE LAST TWELVE MONTHS

EBITA*

EBITA margin*

GROUP			
MSEK	2017 LTM	2016	Change
Net sales	9,676	8,987	7.7%**
EBITA*	1,602	1,377	16.4%
EBITA margin*	16.6%	15.3%	1.3
Profit before tax	1,361	1,219	11.7%
Net profit for the period	1,039	927	12.1%
Earnings per share	11.20	9.99	12.1%
Return on capital employed	18.9%	18.7%	0.2
Return on capital employed, excl. goodwill	157%	141%	16.0

DENTAL				
MSEK	2017 LTM	2016	Change	
Net sales	3,823	3,590	6.5%	
EBITA*	700	655	6.8%	
EBITA margin*	18.3%	18.2%	0.1	
DEMOLITION & TOOLS				
MSEK	2017 LTM	2016	Change	
Net sales	2,069	1,726	19.9%	
EBITA*	510	398	28.2%	
EBITA margin*	24.6%	23.0%	1.6	
SYSTEMS SOLUTIONS				
MSEK	2017 LTM	2016	Change	
Net sales		3,671	3.1%	

494

13.1%

* Before acquisition costs.

** Organic growth of +2.5% in 2016.



17.4%

1.6

421

11.5%

LIFCO GROUP BALANCE SHEET

Comments

- Interest-bearing net debt increased 870 MSEK from yearend to 3,888 MSEK due to acquisitions of 1,221 MSEK and dividend to shareholders of 318 MSEK
- At the end of the period, Lifco had significant financial scope for new acquisitions and still keep Net debt/EBITDA below 3x
- ROCE excluding goodwill and other intangible assets 157% (146% June 30, 2017) – target >50%
- Net debt/EBITDA 2.3x (target 2-3x)

	30 Sep	31 Dec	30 Jun
	2017	2016	2017
Intangible fixed assets	8,017	6,824	7,656
Tangible fixed assets	530	464	528
Financial assets	113	109	112
Inventory	1,353	1,155	1,291
Accounts receivable	1,276	1,046	1,192
Other receivables	317	236	302
Cash and cash equivalents	237	293	227
Total assets	11,843	10,127	11,308
Shareholders' equity	5,150	4,758	4,923
Interest-bearing liabilities	4,125	3,311	4,056
Other liabilities and provisions	917	597	802
Accounts payable	539	507	540
Other short-term liabilities	1,112	954	987
Total equity and liabilities	11,843	10,127	11,308
Net debt	3,888	3,018	3,829
Net debt/EBITDA	2.3x	2.0x	2.4x
Capital employed excl. goodwill and other intang. assets	1,020	974	1,033
ROCE excl. goodwill and other intangible assets	157%	141%	146%
Capital employed incl. goodwill and other intang. assets	8,460	7,381	8,159
ROCE incl. goodwill and other intangible assets	18.9%	18.7%	18.6%

Balance sheet

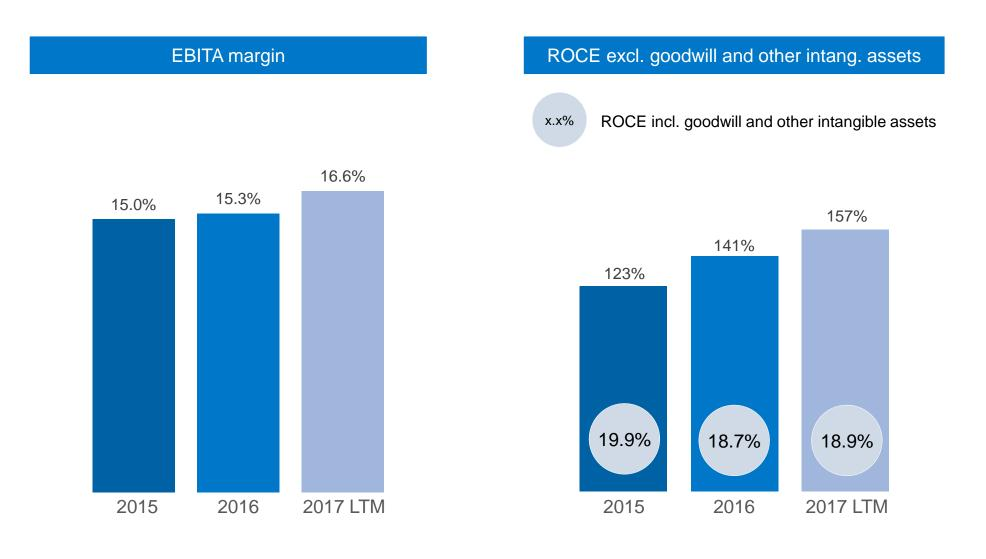
OVERVIEW OF ACQUISITIONS 2017

Year	Company	Description	Туре	Country	Sales at acquisition	Total sales MSEK
	Haglöf Sweden	Professional forest inventory instruments	Systems Solution	Sweden	MSEK 60	
	Hultdins	Manufactures tools for forest machines	Demolition & Tools	Sweden	MSEK 152	
	Silvent	Energy optimization and work environment	Systems Solutions	Sweden	MSEK 120	
	Solebee's	Attachments to excavators and skidsteer loaders	Demolition&Tools	USA	MUSD 11	
2017	Pro Optix	Equipment for the European fiber optic market	Systems Solutions	Sweden	MSEK 62	
2017	Perfect Ceramic Dental	Dental laboratory	Dental	China	MHKD 118*	~699
	Hydal	Supplier of aluminium cabinets	Systems Solutions	Norway	MNOK 50	
	Fiberworks	Equipment for the European fiber optic market	Systems Solutions	Norway	MNOK 93	
	Elit	Wholesaler of electric installations and power generation	Systems Solution	Norway	MNOK 38	
	CDL and Hohenstücken**	Dental laboratories	Dental	Germany	MEUR 1.3	

*80% of the total sales are generated by Lifco's dental company MDH in Germany **Will be consolidated in Q417 and therefore not included in the total sales figure of MSEK 699



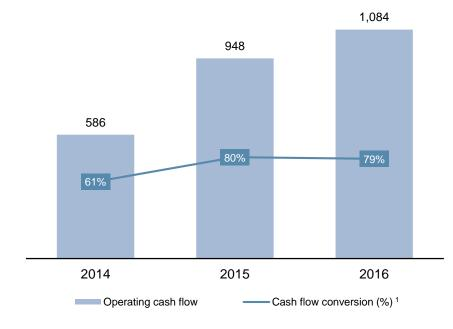
MAINTAINING FOCUS ON CAPITAL EMPLOYED



LIFCO 8

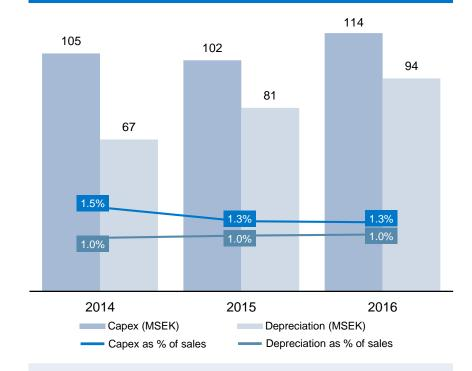
STRONG CASH FLOW GENERATION

Operating cash flow after tax, before investments



• High cash conversion as a result of focus on asset light operations combined with tight control of working capital

Capex and depreciation²



- · Low required maintenance capex within the group
- Due to outsourcing of a large share of basic manufacturing, investments in subsidiaries with own production can be minimised

- 1) Cash flow conversion defined as operating after tax cash flow divided by EBITA
- 2) Refers to investments in and depreciation of tangible fixed assets

FINANCIAL TARGETS

 Organic growth in EBITA in excess of GDP growth in relevant geographies Acquisitions to add additional growth
More than 50%
 Normally in the range 2-3x
Distribute 30-50% of net profit



GROWTH OR PROFIT? PROFIT GROWTH!

DISCLAIMER

Important information

This material (the "Material") has been prepared by Lifco AB (publ) ("Lifco") in good faith and for information purposes only. Unless otherwise stated, Lifco is the source of all data contained in the Material. All data contained herein is provided as of the date of this Material and is subject to change without notice.

This Material does not constitute or form part of, and should not be construed as, an offer or invitation for the sale or subscription of, or a solicitation of any offer to buy, any securities of Lifco, nor shall it or any part of it or the fact of its distribution form the basis of, or be relied on in connection with, any investment decision relating thereto, nor does it constitute a recommendation regarding the securities of Lifco.

This Material has not been examined, approved or registered by any regulatory authority. This Material does not constitute a prospectus for purposes of the Prospectus Directive (2003/71/EC), as amended, in whole or in part.

The transmission or distribution of this Material in certain jurisdictions may be restricted by law and persons into whose possession this Material comes should inform themselves of and observe any such restrictions.

This Material contains certain forward-looking statements and opinions. Forward-looking statements are based on current estimates and assumptions made according to the best of Lifco's knowledge. Such forward-looking statements are subject to risks, uncertainties, and other factors that could cause the actual results, including Lifco's cash flow, financial position and earnings, to differ materially from the results, or fail to meet expectations expressly or implicitly assumed or described in those statements or to turn out to be less favorable than the results expressly or implicitly assumed or described in those statements. In light of the risks, uncertainties and assumptions associated with forward-looking statements, it is possible that the future events mentioned in this Material may not occur.

This Material includes industry and market data pertaining to Lifco's business and markets. If not otherwise stated, such information is based on Lifco's analysis of multiple sources. Lifco cannot give any assurances as to the accuracy of industry and market data contained in this Material that was extracted or derived from industry publications or reports. Business and market data are inherently predictive and subject to uncertainty and not necessarily reflective of actual market conditions.

The information in this Material has not been independently verified. No representation or warranty, express or implied, is made as to, and no reliance should be placed on, the fairness, accuracy or completeness of the information or opinions contained herein, and no liability whatsoever is accepted as to any errors, omissions or misstatements contained herein. None of Lifco, or any of its shareholders, or any of their respective subsidiary undertakings or affiliates or any of such person's directors, officers or employees, advisers or other representatives, accept any liability whatsoever (whether in negligence or otherwise) arising, directly or indirectly, from the use of this Material or otherwise arising in connection therewith. By receiving this Material and/or attending a presentation concerning the contents hereof you acknowledge that you will be solely responsible for your own assessment of Lifco and that you will conduct your own analysis and be solely responsible for forming your own view of the potential future performance of Lifco.

