

PRESENTATION YEAR-END REPORT 2016 15 FEBRUARY 2017

CONTENTS

1 Business overview	3
2 Dental	13
3 Demolition & Tools	17
4 Systems Solutions	20
5 Group overview	23

MANAGEMENT AND CHAIRMAN



Fredrik Karlsson

CEO

Born: 1962 Education

- MSc in Engineering Physics, KTH Royal Institute of Technology
- MSc in Business
 Administration, Stockholm
 School of Economics

Experience

- Management Consultant at BCG 1988-1992
- President of Mercatura GmbH 1993-1998
- · CEO of Lifco since 1998

Own and related parties' holdings as of 31 December 2016

331,500 Class B shares



Per Waldemarson

President Dental

Born: 1977

Education

 MSc in Business Administration, Stockholm School of Economics

Experience

- Management Consultant at Bain & Co 2002-2006
- MD of Brokk 2006-2009
- President of the Dental business area since 2009

Own and related parties' holdings as of 31 December 2016

102.700 Class B shares



Therése Hoffman

CFO

Born: 1971 Education

 International Marketing, Mälardalens Högskola

Experience

- CFO Nordenta 2007-2011
- · CFO of Lifco since 2011

Own and related parties' holdings as of 31 December 2016

300 Class B shares



Ingvar Ljungqvist

Head of Acquisitions

Born: 1960

Education

 MSc in Aeronautical Engineering, KTH Royal Institute of Technology

Experience

 Pareto, SEB-Enskilda New York, IBM, Boeing

Own and related parties' holdings as of 31 December 2016

30.300 Class B shares



Carl Bennet

Chairman

Born: 1951

Other assignments

- Chairman and main owner of Getinge and Elanders
- Member of the Board of Holmen and L E Lundbergföretagen

Holdings via companies as of 31 December 2016

6,075,970 Class A shares 39,437,290 Class B shares



ORGANISED IN THREE BUSINESS AREAS

LIFCO

Sales 2016: EBITA 2016:

8,987 MSEK 1,377 MSEK













Leading distributors of dental products in **Nordics and Germany**

% of EBITA¹

Sales 2016: 3,590 MSEK EBITA 2016:

655 MSEK

Leading producers of demolition robots and attachments for excavators and cranes

% of EBITA¹

Sales 2016: 1,726 MSEK EBITA 2016: **398 MSEK**

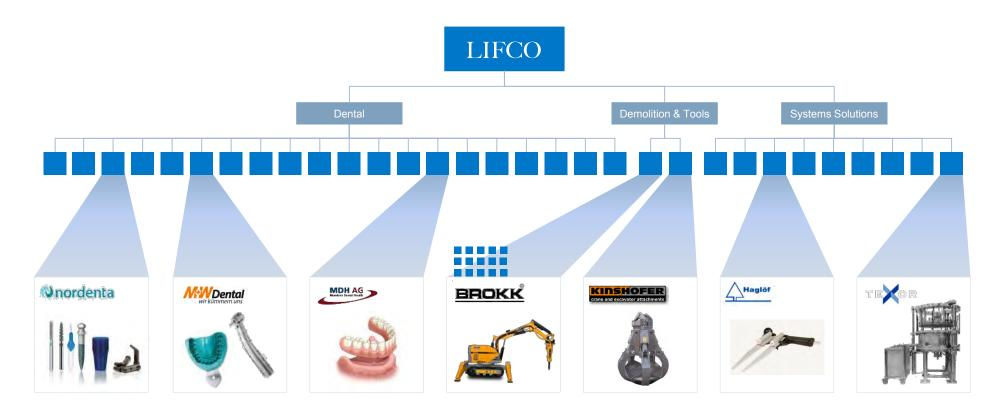
Wide range of leading systems solutions providers

% of EBITA1

Sales 2016: 3,671 MSEK EBITA 2016: 421 MSEK



LIFCO DEVELOPS LEADING NICHE COMPANIES



3 MANAGEMENT LAYERS

All managers have incentives connected to EBITA and working capital development

COMPANIES



134

COUNTRIES



26

EMPLOYEES¹⁾



3,627



LIFCO'S PHILOSOPHY FOR VALUE CREATION

Long-term perspective

Long-term perspective on corporate development

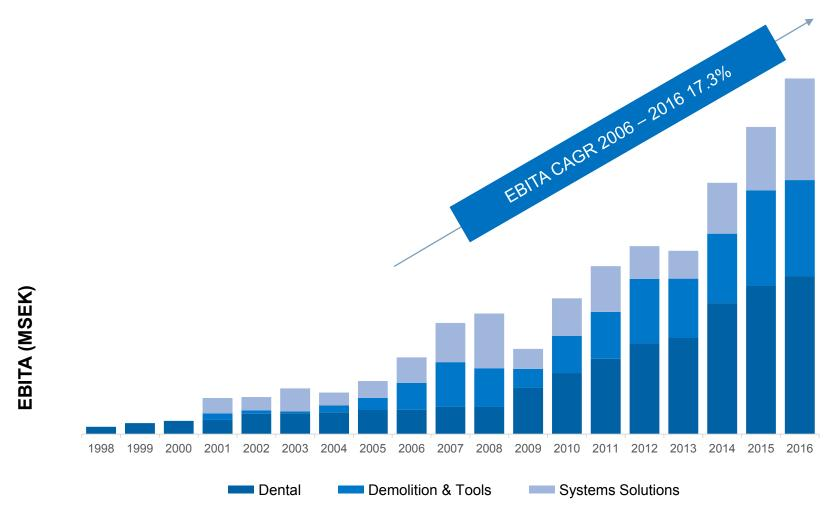
Focus on profitability

Good profitability is a prerequisite for sustainable growth

Decentralized organization

 Our subsidiaries have a high degree of independence. That is the foundation for the creation of an entrepreneurial spirit. We never compromise with profitability and compliance with our code of conduct

ONE TARGET: TO INCREASE PROFITS EVERY YEAR



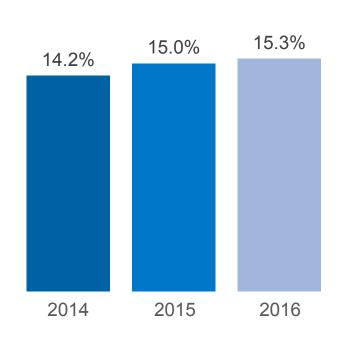
...WHILE MAINTAINING FOCUS ON CAPITAL EMPLOYED

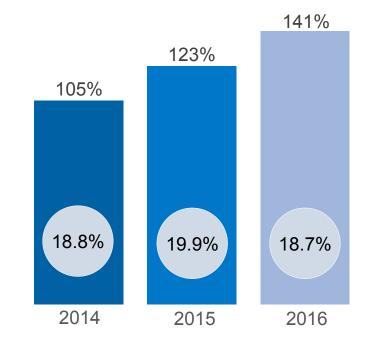
EBITA margin

ROCE excl. goodwill and other intang. assets



ROCE incl. goodwill and other intangible assets





ACTIONS TO CREATE SUSTAINABLE PROFIT GROWTH

Right person in the right position

· Motivated managers who deliver results

Continuous pricing optimization

· Focus on customers with potential for sustainable profit growth

Optimized management structure

Focus on value adding personnel and minimized bureaucracy

Outsourced non-core functions

Focus on the value creating parts of the business

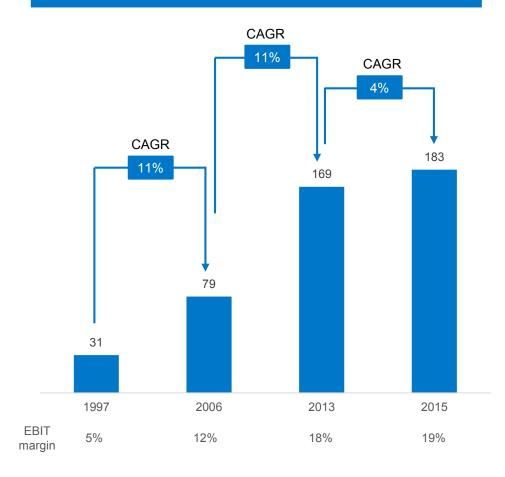
Long-term perspective

Investments in value creating activities to secure long-term profit growth

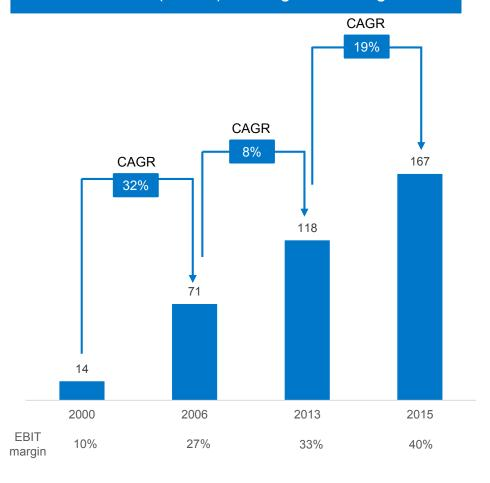


EXAMPLES OF VALUE CREATION

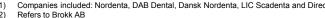
Dental¹ - EBIT (MSEK) and organic EBIT growth



Brokk² - EBIT (MSEK) and organic EBIT growth

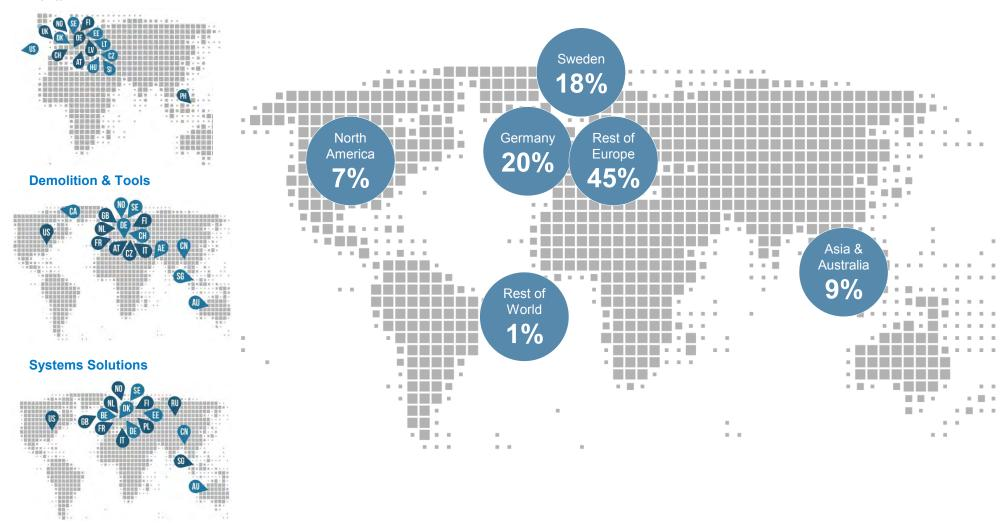






GEOGRAPHIC FOOTPRINT

Dental

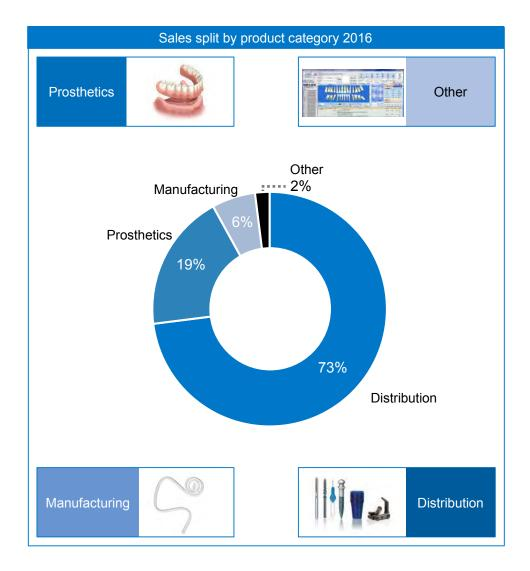


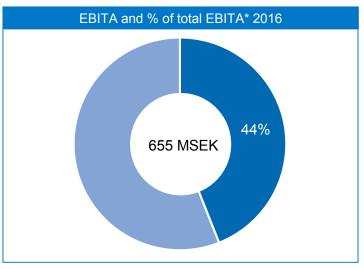
CONTENTS

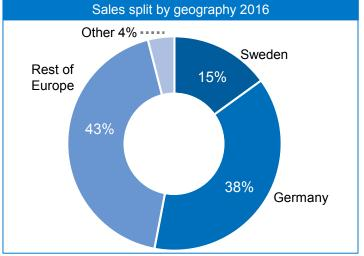
1 Business overview	3
2 Dental	13
3 Demolition & Tools	17
4 Systems Solutions	20
5 Group overview	23

DENTAL







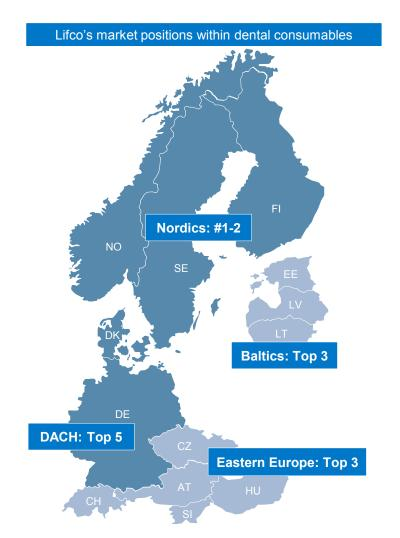




STRONG FOOTHOLD ON KEY MARKETS



Lifco's dental market presence and example of brands used in different markets Sweden Denmark Norway Finland Germany Rest of Europe Distribution of consumables Distribution of equipment **Prosthetics** Software Onordenta **W**Dental **MW**Dental ♠ Nordenta Example of HAMMASVÄLINE MDH AG Lifco brands al dente @ PRODENT **Dentamen**



Manufacturing



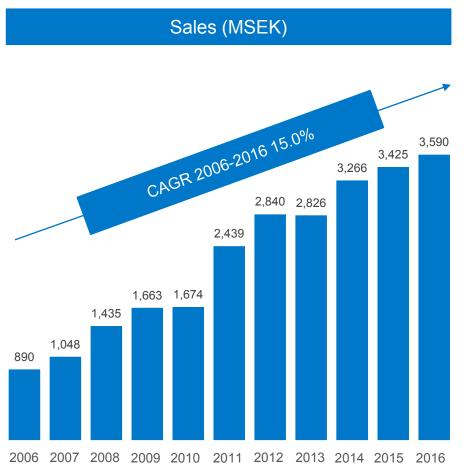
topdental directadental group.com



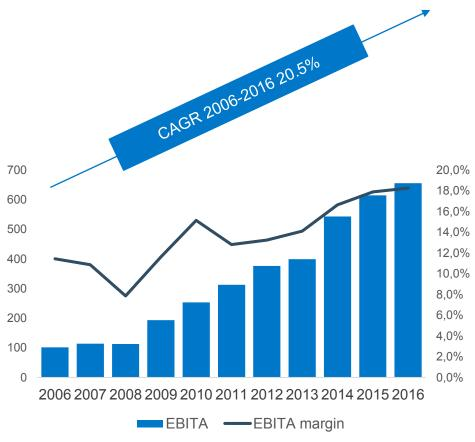


DENTAL FINANCIAL OVERVIEW





EBITA (MSEK) and EBITA margin

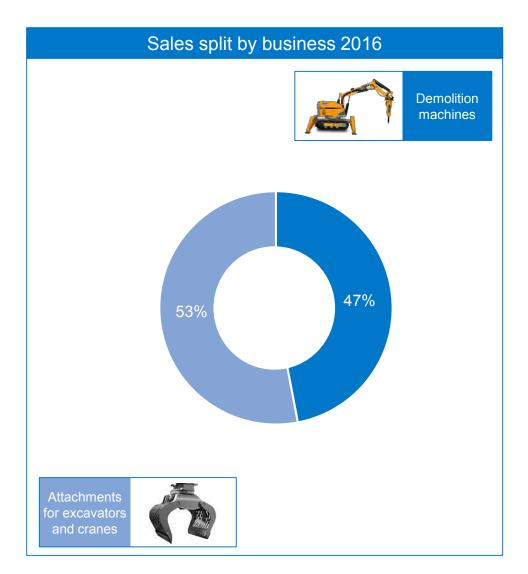


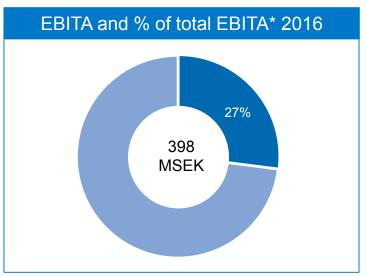
CONTENTS

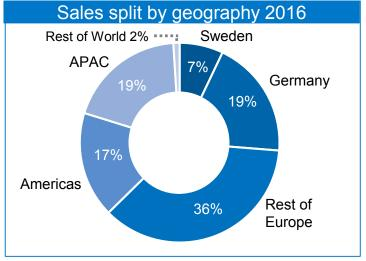
1 Business overview	3
2 Dental	13
3 Demolition & Tools	17
4 Systems Solutions	20
5 Group overview	23

DEMOLITION & TOOLS



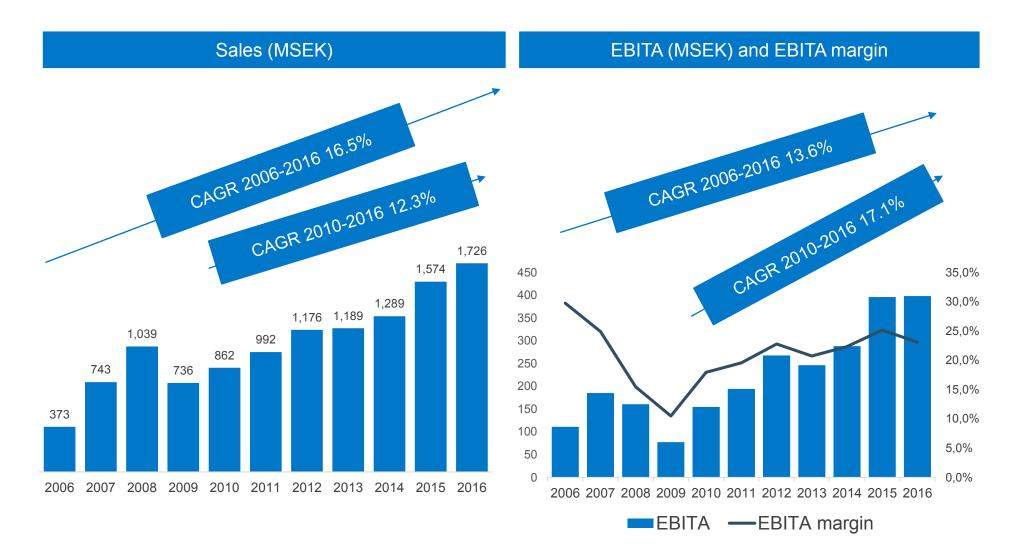






DEMOLITION & TOOLS FINANCIAL OVERVIEW



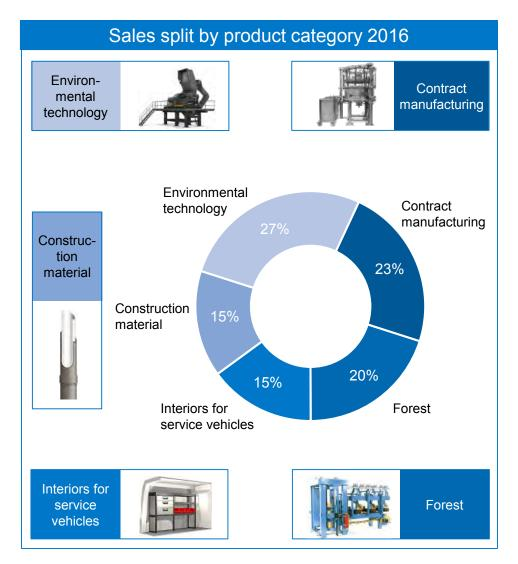


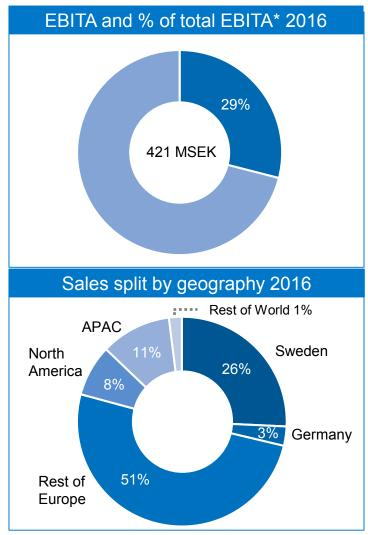
CONTENTS

1 Business overview	3
2 Dental	13
3 Demolition & Tools	17
4 Systems Solutions	20
5 Group overview	23

SYSTEMS SOLUTIONS

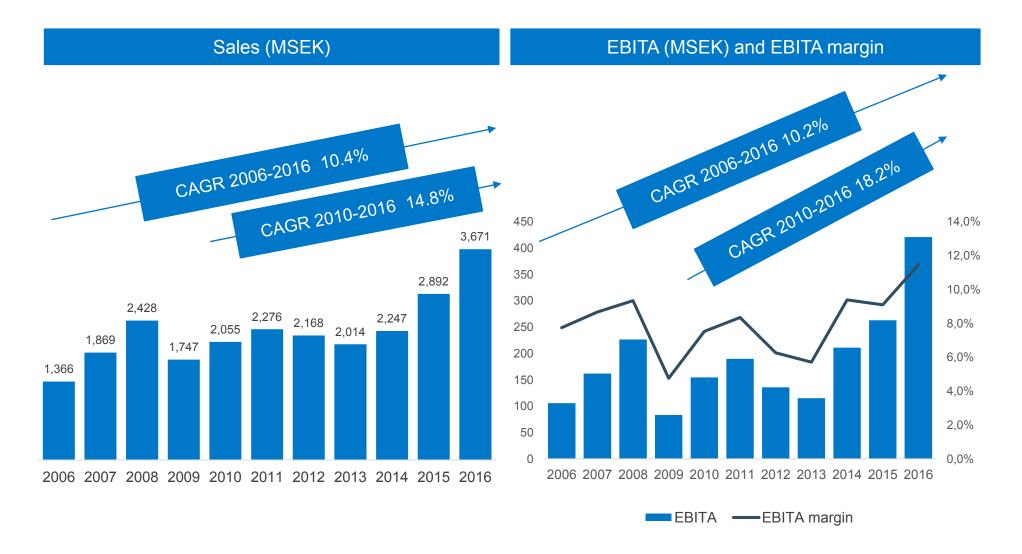






SYSTEMS SOLUTIONS FINANCIAL OVERVIEW

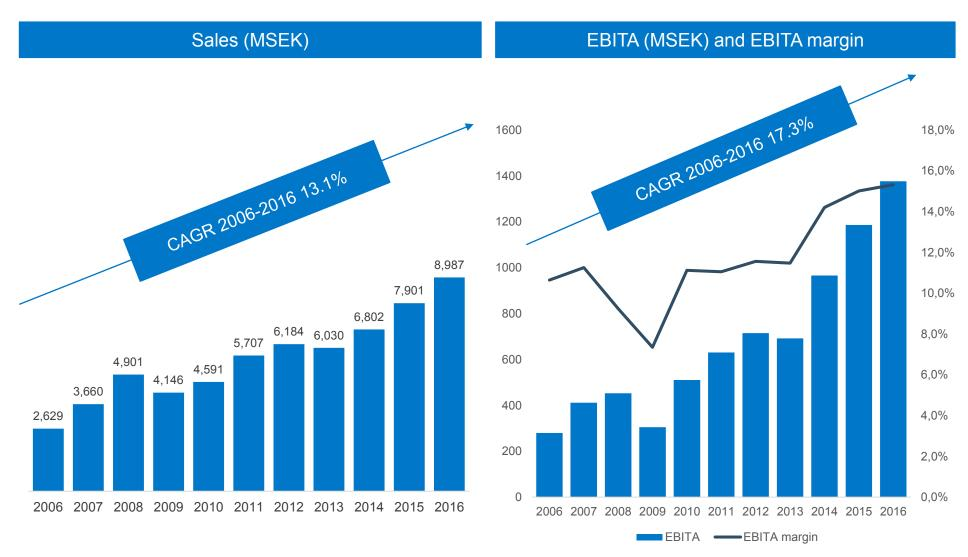




CONTENTS

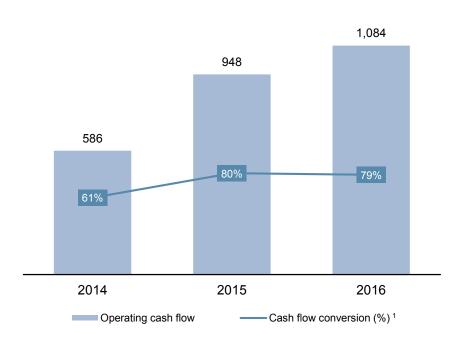
1 Business overview	3
2 Dental	13
3 Demolition & Tools	17
4 Systems Solutions	20
5 Group overview	23

LIFCO GROUP FINANCIAL OVERVIEW

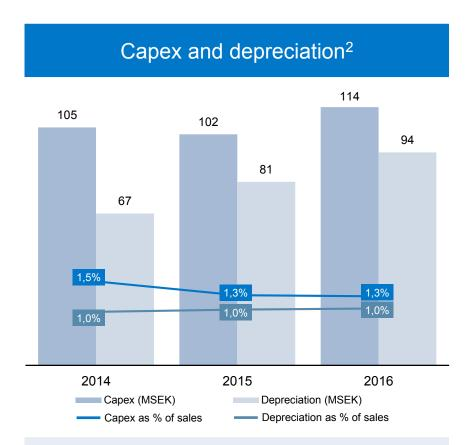


STRONG CASH FLOW GENERATION

Operating cash flow after tax, before investments



 High cash conversion as a result of focus on asset light operations combined with tight control of working capital



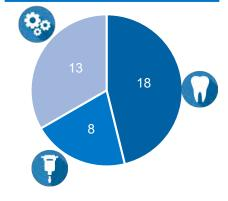
- Low required maintenance capex within the group
- Due to outsourcing of a large share of basic manufacturing, investments in subsidiaries with own production can be minimised



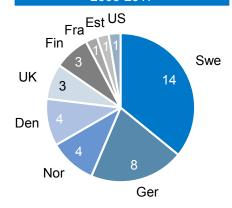
OVERVIEW OF ACQUISITIONS 2006-2012

Year	Company	Description	Туре	Country	Sales at acquisition	Total sales MSEK
	Darda	Producer of attachments for demolition robots	Demolition & Tools	Germany	MEUR 8	
2006	Dental Prime	Distributor of dental equipment and services	Dental	Finland	MEUR 3	132
	Elektronikprodukter i Järlåsa	Producer of high quality electronics	Systems Solutions	Sweden	MSEK 30	
	Hekotek	Producer of sawmill equipment	Systems Solutions	Estonia	MEUR 13	
	Kinshofer	Producer of tools for excavators and cranes	Demolition & Tools	Germany	MEUR 66	
	Oriola Dental	Distributor of consumables and equipment	Dental	Finland	MEUR 45	
2007	Plass Data Dental	Producer of IT-systems for dental clinics	Dental	Denmark	MDKK 7	1,328
	Proline	Relining of plumbing systems	Systems Solutions	Sweden	MSEK 120	
	Safe Dental	IT services to dental clinics	Dental	Sweden	MSEK 2	
	Zetterströms Rostfria	Producer of quality products in stainless steel	Systems Solutions	Sweden	MSEK 50	
	Endomark	Distributor of consumables and equipment	Dental	Sweden	MSEK 9	
2008	Tevo	Producer of interiors for vehicles	Systems Solutions	UK	MGBP 8	184
	XO Care Denmark A/S	Distributor of dental equipment and services	Dental	Denmark	MDKK 77	
0000	Aponox	Producer of tools for excavators and cranes	Demolition & Tools	Finland	-	
2009	Ellman Produkter	Distributor of consumables	Dental	Sweden	MSEK 43	53
	Interdental	Distributor of prosthetics	Dental	Norway	MSEK 10	
2010	ATC	Distributor of Brokk machines	Demolition & Tools	France	MEUR 5	48
	EDP	Distributor of consumables and equipment	Dental	Germany	MEUR 119	
	NETdental	Distributor of consumables	Dental	Germany	MEUR 20	
2011	RF-System	Producer of tools for excavators and cranes	Demolition & Tools	Sweden	MSEK 80	1,460
	Wintech	Producer of high quality electronics	Systems Solutions	Sweden	MSEK 125	
2012	Ahlberg Cameras	Producer of camera systems for the nuclear industry	Demolition & Tools	Sweden	MSEK 73	73





Country split - # of acquisitions 2006-2017





OVERVIEW OF ACQUISITIONS 2014-

Year	Company	Description	Туре	Country	Sales at acquisition	Total sales MSEK
2014	MDH	Producer of dental prosthetics	Dental	Germany	MEUR 44	400
	Auger Torque	Producer of earth drills	Demolition & Tools	UK	MGBP 10	
	Auto-Maskin	Diesel control units for marine use	Systems Solutions	Norway	MNOK 130	
	Endodonti products	Dental products	Dental	Sweden	MSEK 10	
	J.H. Orsing	Dental products	Dental	Sweden	MSEK 20	
2015	Preventum Partner	Accounting services & quality systems	Dental	Sweden	MSEK 10	625
	Rapid Granulator	Manufacturer of granulators	Systems Solutions	Sweden	MSEK 300	
	Sanistål interior for vehicles	Producer of interiors for vehicles	Systems Solutions	Denmark	MDKK 25	
	Smilodent	Dental products	Dental	Germany	MEUR 4.8	
	Top Dental	Manufacturer of disinfectants	Dental	UK	MGBP 3.4	
	Aqua Systems	Manufactures hydro-demolition robots	Demolition & Tools	Sweden	MSEK 60	
	Cenika AS	Electrical equipment for low voltage	Systems Solutions	Norway	MNOK 160	
	Dens Esthetix	Prosthetics	Dental	Germany	MEUR 1.4	
	Design Dental	Imports and manufactures prosthetics	Dental	Denmark	MDKK 13	
2016	Nordesign	Supplier of LED-lighting	Systems Solutions	Norway	MNOK 64	1,070
	Parkell	Manufactures and sells dental consumables	Dental	USA	MUSD 29	
	Praezimed	Service of dental instruments	Dental	Germany	MEUR 2.5	
	Redoma Recycling	Producer of recycling machines for cables	Systems Solutions	Sweden	MSEK 25	
	TMC/Nessco	Supplier of marine compressors and spare parts	Systems Solutions	Norway	MNOK 525	
2047	Haglöf Sweden	Professional forest inventory instruments	Systems Solution	Sweden	MSEK 60	040
2017	Hultdins	Manufactures tools for forest machines	Demolition & Tools	Sweden	MSEK 152	212
	_					

FINANCIAL TARGETS

Growth in EBITA

- Organic growth in EBITA in excess of GDP growth in relevant geographies
- Acquisitions to add additional growth

EBITA/Capital employed¹

More than 50%

Net debt/EBITDA

Normally in the range 2-3x

Dividend policy as % of net profit

• Distribute 30-50% of net profit

THE GROUP'S FINANCIAL PERFORMANCE

MSEK	2016	2015	Change	Q416	Q415	Change
Net sales	8,987	7,901	13.7%*	2,435	2,121	14.8%*
EBITA**	1,377	1,186	16.1%	380	323	17.8%
EBITA-margin**	15.3%	15.0%	0.3	15.6%	15.2%	0.4
Profit before tax	1,219	1,082	12.7%	330	288	14.6%
Net profit for the period	927	825	12.4%	260	238	9.5%
Earnings per share	9.99	8.91	12.1%	2.80	2.58	8.5%
Return on capital employed	18.7%	19.9%	-1.2	18.7%	19.9%	-1.2
Return on capital employed, excl. goodwill	141%	123%	18	141%	123%	18

^{*} Organic impact of +2.5% in 2016 and -1.6% in Q416.

^{**} Before restructuring, integration and acquisition costs.

THE BUSINESS AREA'S FINANCIAL PERFORMANCE

DENTAL						
MSEK	2016	2015	Change	Q416	Q415	Change
Net sales	3,590	3,435	4.5%	1,014	922	9.9%
EBITA*	655	614	6.6%	183	164	11.0%
EBITA-margin*	18.2%	17.9%	0.3	18.0%	17.9%	0.1
DEMOLITION & TOOLS						
MSEK	2016	2015	Change	Q416	Q415	Change
Net sales	1,726	1,574	9.7%	441	436	1.4%
EBITA*	398	396	0.5%	101	123	-18.1%
EBITA-margin*	23.0%	25.1%	-2.1	22.8%	28.2%	-5.4
SYSTEMS SOLUTIONS						
MSEK	2016	2015	Change	Q416	Q415	Change
Net sales	3,671	2,892	26.9%	980	763	28.3%
EBITA*	421	263	59.9%	125	59	112%
EBITA-margin*	11.5%	9.1%	2.4	12.8%	7.7%	5.1

 $[\]ensuremath{^{*}}$ Before restructuring, integration and acquisition costs.

LIFCO GROUP BALANCE SHEET

Comments

- Interest bearing net debt increased 1,068 MSEK in 2016 to 3,018 MSEK due to acquisitions of 1.6 BSEK
- At the end of the year, Lifco had significant financial scope for new acquisitions and still keep Net debt/EBITDA below 3x
- ROCE excluding goodwill and other intangible assets 141% (123% Dec 31, 2015) – target >50%
- Net debt/EBITDA 2.0x (target 2-3x)

Balance shee			
	31 Dec 2016	30 Sep 2016	31 Dec 2015
Intangible fixed assets	6,824	6,756	5,010
Tangible fixed assets	464	459	417
Financial assets	109	105	87
Inventory	1,155	1,163	960
Accounts receivable	1,046	1,119	863
Other receivables	236	354	257
Cash and cash equivalents Assets hold for divestment	293	410 26	464
Total assets	10,127	10,392	8,058
Shareholders' equity	4,758	4,516	3,964
Interest-bearing liabilities	3,311	3,721	2,444
Other liabilities and provisions	597	518	371
Accounts payable	507	528	370
Other short-term liabilities	954	1,109	909
Total equity and liabilities	10,127	10,392	8,058
Net debt	3,018	3,295	1,950
Net debt/EBITDA	2.0x	2.3x	1.5x
Capital employed excl. goodwill and other intang. assets	974	969	966
ROCE excl. goodwill and other intangible assets	141%	136%	123%
Capital employed incl. goodwill and other intang. assets	7,381	6,922	5,965
ROCE incl. goodwill and other intangible assets	18.7%	19.1%	19.9%

GROWTH OR PROFIT? PROFIT GROWTH!

DISCLAIMER

Important information

This material (the "Material") has been prepared by Lifco AB (publ) ("Lifco") in good faith and for information purposes only. Unless otherwise stated, Lifco is the source of all data contained in the Material. All data contained herein is provided as of the date of this Material and is subject to change without notice.

This Material does not constitute or form part of, and should not be construed as, an offer or invitation for the sale or subscription of, or a solicitation of any offer to buy, any securities of Lifco, nor shall it or any part of it or the fact of its distribution form the basis of, or be relied on in connection with, any investment decision relating thereto, nor does it constitute a recommendation regarding the securities of Lifco.

This Material has not been examined, approved or registered by any regulatory authority. This Material does not constitute a prospectus for purposes of the Prospectus Directive (2003/71/EC), as amended, in whole or in part.

The transmission or distribution of this Material in certain jurisdictions may be restricted by law and persons into whose possession this Material comes should inform themselves of and observe any such restrictions.

This Material contains certain forward-looking statements and opinions. Forward-looking statements are based on current estimates and assumptions made according to the best of Lifco's knowledge. Such forward-looking statements are subject to risks, uncertainties, and other factors that could cause the actual results, including Lifco's cash flow, financial position and earnings, to differ materially from the results, or fail to meet expectations expressly or implicitly assumed or described in those statements or to turn out to be less favorable than the results expressly or implicitly assumed or described in those statements. In light of the risks, uncertainties and assumptions associated with forward-looking statements, it is possible that the future events mentioned in this Material may not occur.

This Material includes industry and market data pertaining to Lifco's business and markets. If not otherwise stated, such information is based on Lifco's analysis of multiple sources. Lifco cannot give any assurances as to the accuracy of industry and market data contained in this Material that was extracted or derived from industry publications or reports. Business and market data are inherently predictive and subject to uncertainty and not necessarily reflective of actual market conditions.

The information in this Material has not been independently verified. No representation or warranty, express or implied, is made as to, and no reliance should be placed on, the fairness, accuracy or completeness of the information or opinions contained herein, and no liability whatsoever is accepted as to any errors, omissions or misstatements contained herein. None of Lifco, or any of its shareholders, or any of their respective subsidiary undertakings or affiliates or any of such person's directors, officers or employees, advisers or other representatives, accept any liability whatsoever (whether in negligence or otherwise) arising, directly or indirectly, from the use of this Material or otherwise arising in connection therewith. By receiving this Material and/or attending a presentation concerning the contents hereof you acknowledge that you will be solely responsible for your own assessment of Lifco and that you will conduct your own analysis and be solely responsible for forming your own view of the potential future performance of Lifco.

LIFCO