

Presentation Interim Report January–September 2019 23 October 2019

THE GROUP'S FINANCIAL PERFORMANCE

MSEK	Q319	Q318	Change	2019 LTM	2018	Change
Net sales	3,211	2,787	15.2% ¹	13,558	11,956	13.4% ²
EBITA***	596	520	14.6%	2,542	2,168	17.3%
EBITA margin ³	18.6%	18.7%	-0.1	18.7%	18.1%	0.6
Profit before tax	473	436	8.5%	2,046	1,858	10.1%
Net profit for the period	355	327	8.6%	1,539	1,420	8.4%
Operating cash flow	662	488	35.7%	1,178	971	21.3%
Earnings per share	3.86	3.48	10.9%	16.63	15.29	8.8%
Return on capital employed	20.9%	20.0%	0.9	20.9%	21.0%	-0.1
Return on capital employed, excl. goodwill	122%	161%	-39.0	122%	165%	-43.0

¹ Organic growth of 4.9% in Q319.

² Organic growth of 6.4% in 2018.

³ Before acquisition costs and non-recurring items.
ROCE has been negatively impacted by the implementation of IFRS 16 as of 1 January 2019.

THE BUSINESS AREAS' FINANCIAL PERFORMANCE

DENTAL						
MSEK	Q319	Q318	Change	2019 LTM	2018	Change
Net sales	1,004	975	3.0%	4,400	4,185	5.1%
EBITA*	203	192	5.7%	887	802	10.6%
EBITA margin*	20.2%	19.7%	0.5	20.2%	19.2%	1.0
DEMOLITION & TOOLS						
MSEK	Q319	Q318	Change	2019 LTM	2018	Change
Net sales	901	724	24.4%	3,512	2,820	24.5%
EBITA*	239	191	25.1%	882	724	21.8%
EBITA margin*	26.5%	26.4%	0.1	25.1%	25.7%	-0.6
SYSTEMS SOLUTIONS						
MSEK	Q319	Q318	Change	2019 LTM	2018	Change
Net sales	1,306	1,088	20.0%	5,646	4,951	14.0%
EBITA*	172	161	6.8%	873	756	15.5%
EBITA margin*	13.2%	14.8%	-1.6	15.5%	15.3%	0.2

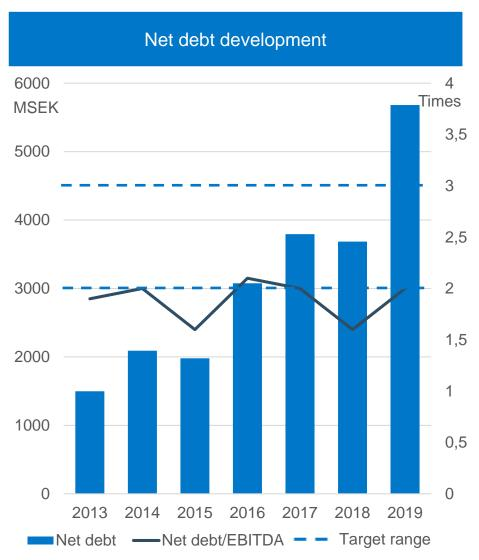
^{*} Before acquisition costs and non-recurring items.

ACQUIRED VS ORGANIC EBITA GROWTH

MSEK	2018	2017	2016	2015
EBITA	2,168	1,732	1,377	1,186
EBITA from acquisitions	197	198	152	118
% growth	11%	14%	13%	12%
Of which from previous year's acquisitions	124	68	16	27
Of which from current year's acquisitions	73	130	136	91
Organic EBITA growth	239	157	39	102
% growth	14%	11%	3%	11%
Acquired annualized EBITA ¹	110	223	204	107
Net debt/EBITDA	1.6	2.0	2.1	1.6

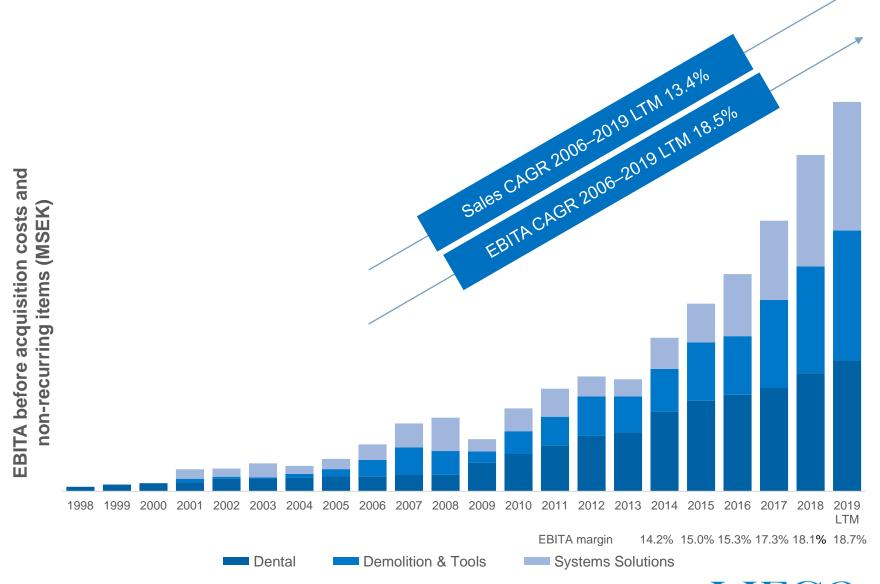
¹ Estimated EBITA if the businesses had been consolidated from 1 January.
EBITA is defined as operating profit before amortization and impairment of intangible assets arising from acquisitions.
Any impact from FX has not been considered.

NET DEBT DEVELOPMENT AND BALANCE SHEET

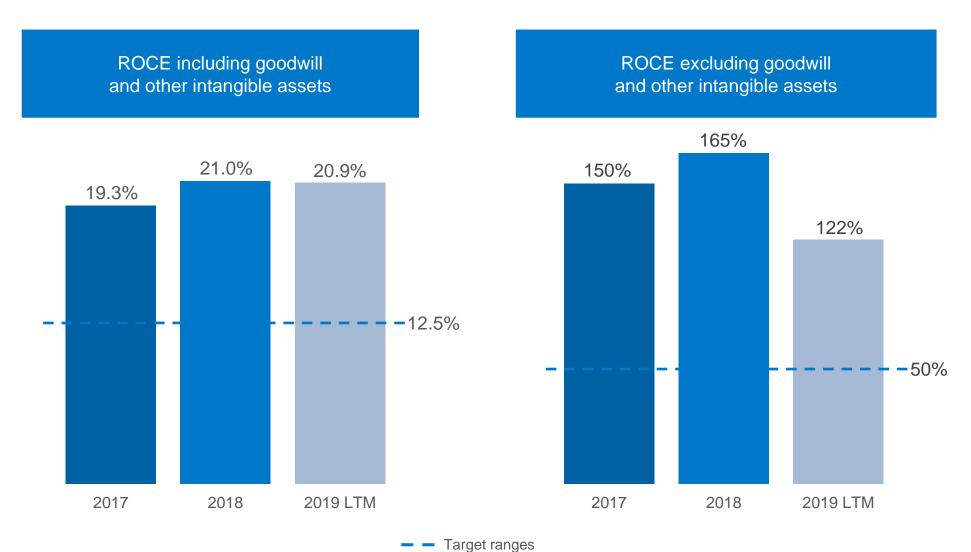


Balance sheet			
MSEK	30 Sep 2019	31 Dec 2018	30 Sep 2018
Intangible fixed assets	10,969	9,133	9,322
Tangible fixed assets	1,358	611	597
Financial assets	196	153	150
Inventory	2,193	1,710	1,759
Accounts receivable	1,722	1,550	1,552
Other receivables	506	261	355
Cash and cash equivalents	456	405	374
Total assets	17,400	13,823	14,109
Shareholders' equity	7,717	6,748	6,370
Interest-bearing liabilities	5,276	3,575	4,040
Other liabilities and provisions	1,871	1,307	1,351
Accounts payable	788	632	679
Other short-term liabilities	1,748	1,561	1,669
Total equity and liabilities	17,400	13,823	14,109
Net debt	5,681	3,685	4,240
Net debt/EBITDA	2.0x	1.6x	2.0x
Capital employed excl. goodwill and other intangible assets	2,092	1,312	1,250
ROCE excl. goodwill and other intangible assets	122%	165%	161%
Capital employed incl. goodwill and other intangible assets	12,153	10,314	10,041
ROCE incl. goodwill and other intangible assets	20.9%	21.0%	20.0%

ONE TARGET: TO INCREASE PROFITS EVERY YEAR

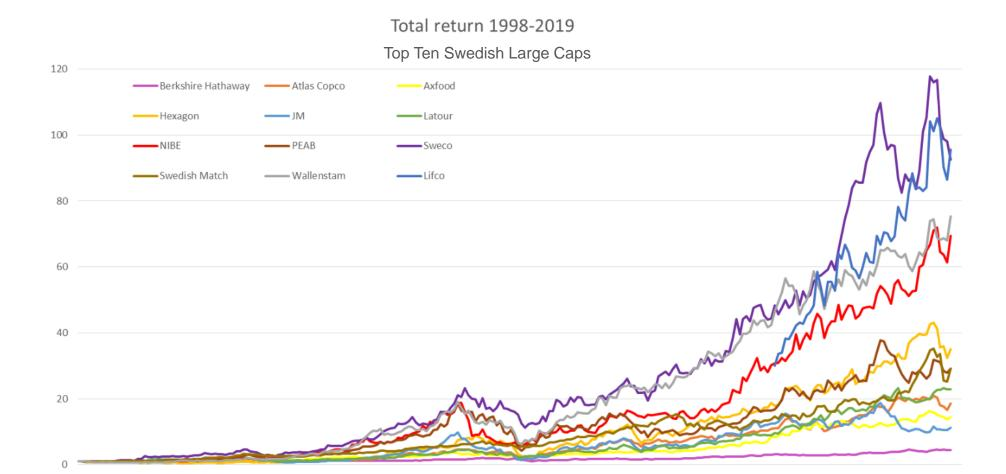


CAPITAL EMPLOYED



ROCE has been negatively impacted by the implementation of IFRS 16 as of 1 January 2019.

LIFCO 20 YEARS



Oskar Vikström, ABG Sundal Collier



^{*}Gross returns (Factset definition), dividends re-invested, spin-off treated as dividend

FOUR PERSONS AT THE HEAD OFFICE



Per Waldemarson

CEO

Born: 1977

Education

MSc in Business
 Administration, Stockholm
 School of Economics

Experience

- Management Consultant at Bain & Co 2002–2006
- MD of Brokk 2006–2009
- President of the Dental business area since 2009

Own and related parties' holdings as of 31 December 2018

102,700 Class B shares + 11,000 Class B shares through Pension Scheme



Therése Hoffman

CFO

Born: 1971

Education

 International Marketing, Mälardalens Högskola

Experience

- CFO Nordenta 2007-2011
- CFO of Lifco since 2011

Own and related parties' holdings as of 31 December 2018

300 Class B shares



Martin Linder

Head of Business Area Systems Solutions

Born: 1972 Education

 MSc in Material physics and PhD in Solid state electronics, KTH Royal Institute of Technology

Experience

- CEO Proline Group 2016–2019
- CEO Leab Group 2008–2016
- Various management positions in Note 2003–2008

Own and related parties' holdings as of 31 December 2018

4.750 Class B shares



Ingvar Ljungqvist

Head of Acquisitions

Born: 1960

Education

 MSc in Aeronautical Engineering, KTH Royal Institute of Technology

Experience

 Pareto, SEB-Enskilda New York, IBM, Boeing

Own and related parties' holdings as of 31 December 2018

48,300 Class B shares



Carl Bennet

Chairman

Born: 1951

Other assignments

- Chairman and main owner of Getinge and Elanders
- Member of the Board of Arjo, Holmen and L E Lundbergföretagen

Holdings via companies as of 31 December 2018

6,075,970 Class A shares 39,437,290 Class B shares

LIFCO DEVELOPS LEADING NICHE COMPANIES

LIFCO

Sales 2019 LTM: **EBITA 2019 LTM:** 13,558 MSEK 2,542 MSEK













Leading distributors of dental products in Nordics and Germany

% of EBITA¹

Sales 2019 LTM: 4.400 MSEK 887 MSEK EBITA 2019 LTM:

Leading producers of demolition robots and attachments for excavators and cranes

% of EBITA¹

Sales 2019 LTM: 3.512 MSEK EBITA 2019 LTM: 882 MSEK

33%

Wide range of leading systems solutions providers

% of EBITA1

Sales 2019 LTM: EBITA 2019 LTM: 5.646 MSEK **873 MSEK**

33%



A SAFE HAVEN FOR YOUR BUSINESS

Lifco is a long-term owner

Lifco basically never sells a company

The business stays independent and local

- · All decisions taken at local management level
- No forced synergies or integration
- Lifco has never moved a business

Incremental and continuous development

No big shake-outs. We look for stable growth of profits

Long-term managers and employees

- Our culture is based on simplicity, common sense and minimized bureaucracy
- Lifco's employees tend to stay on forever

DECENTRALIZED PROFIT-ORIENTED CULTURE

Right person in the right position

Motivated managers who deliver results

Continuous pricing optimization

• Focus on customers with potential for sustainable profit growth

Optimized management structure

Focus on value adding personnel and minimized bureaucracy

Outsourced non-core functions

• Focus on the value creating parts of the business

Long-term perspective

Investments in value creating activities to secure long-term profit growth

SUSTAINABILITY AN INTEGRATED PART OF OUR BUSINESS STRATEGY

Invest in niche companies with a sustainable business model

UN Global Compact signatory

Code of Conduct

All subsidiaries must apply

All employees must be informed

Sustainability part of our due diligence process

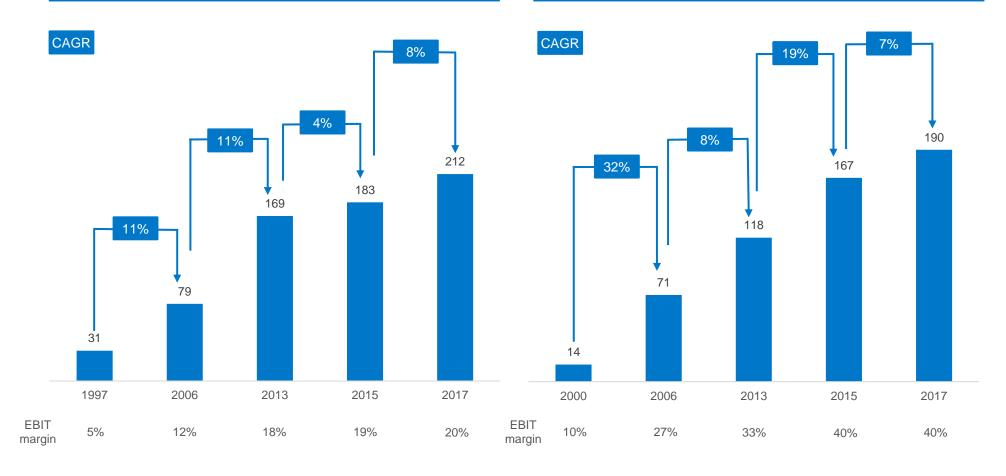
Any
deviation to the Code
of Conduct is
reported
to senior management

Whistleblower system implemented

EXAMPLES OF VALUE CREATION

Dental¹ – EBIT (MSEK) and organic EBIT growth

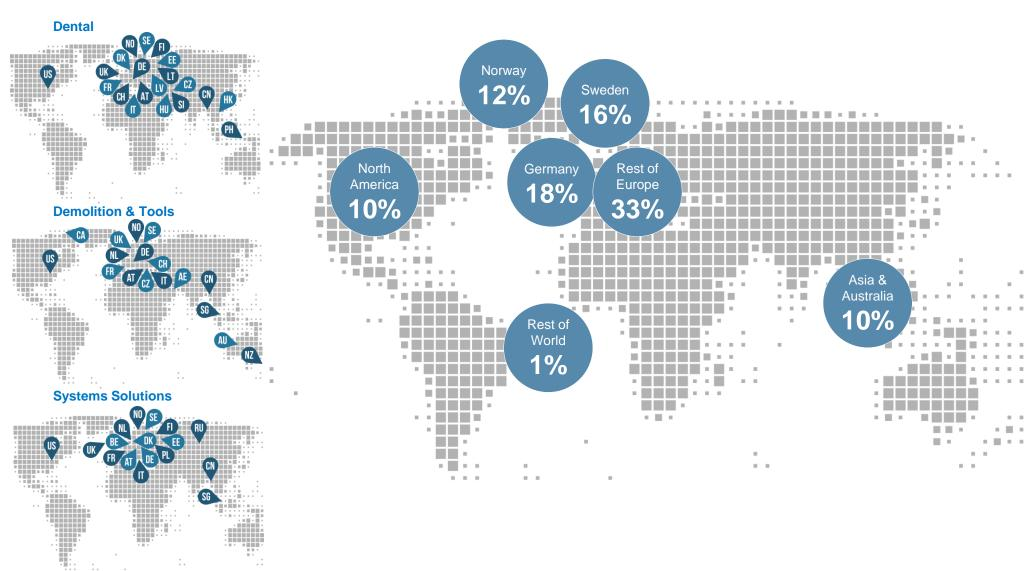
Brokk² – EBIT (MSEK) and organic EBIT growth



¹ Companies included: Nordenta, DAB Dental, Dansk Nordenta, LIC Scadenta and Directa

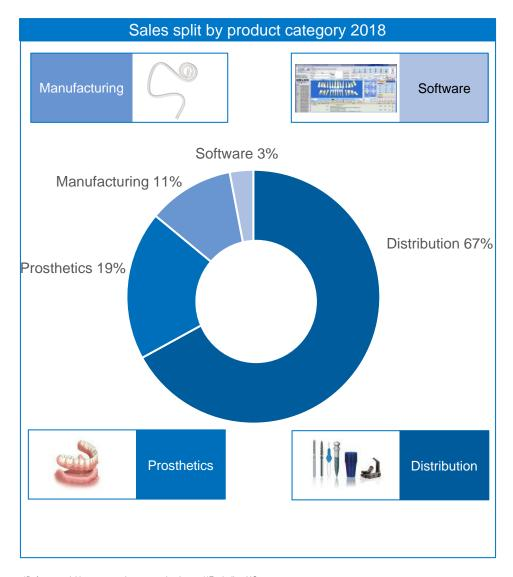
² Refers to Brokk AB

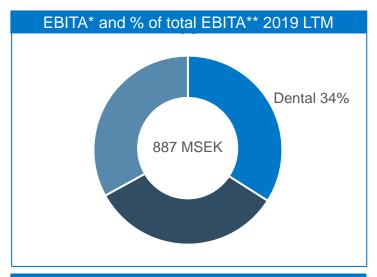
GEOGRAPHIC FOOTPRINT

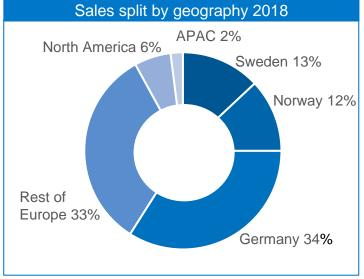


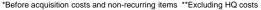
DENTAL











STRONG FOOTHOLD IN KEY MARKETS



Lifco's dental market presence and example of brands used in different markets									
Distribution of consumables	Sweden	Norway	Denmark	Finland	Germany	Rest of Europe			
Distribution of equipment	✓	✓	✓	✓		✓			
Prosthetics		✓			✓				
Software	✓		✓		√				
Examples of Lifco brands	onordenta dato AMASOFT Merchel ryddian	LIC SCADENTA SCADENTA SCADENTA SCADENTA SCADENTA SCADENTA SCADENTA SCADENTA SCADENTA SCADENTA	ა Nordenta al dente ⊛	HAMMASVÄLINE	Montal www.kummen.mu MDH-AG Computer konkret Ornädibasthver	Mental we tallman on Dental Dental Lings (doctors)			

Lifco's market positions within dental consumables FI Nordics: #1-2 **Baltics: Top 3** DACH: Top 5 **Eastern Europe: Top 3**

Manufacturing



ORSING directadentalgroup.com

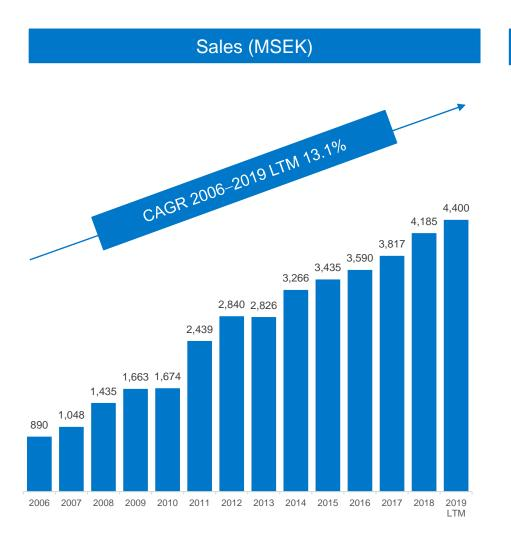




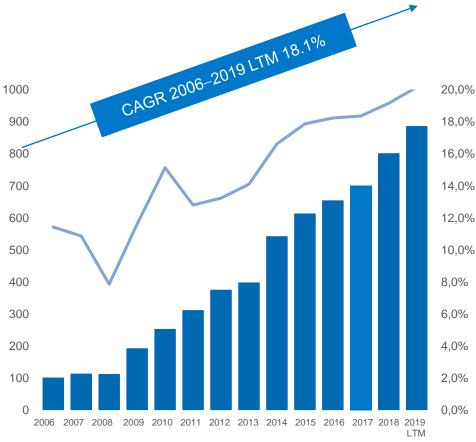


DENTAL FINANCIAL OVERVIEW





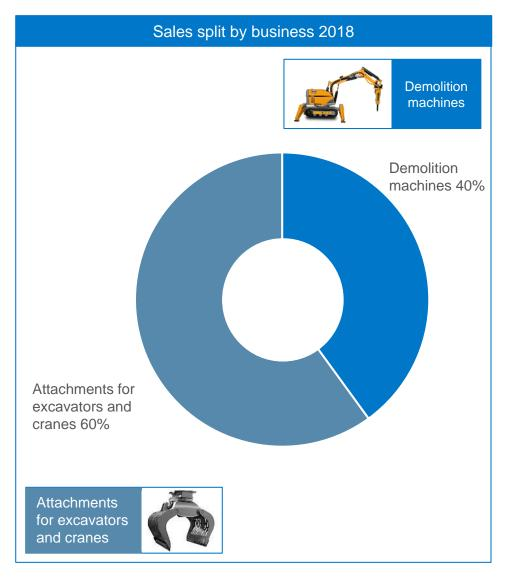
EBITA (MSEK) and EBITA margin

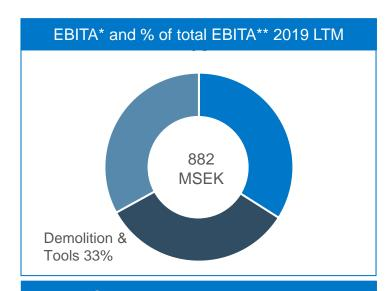


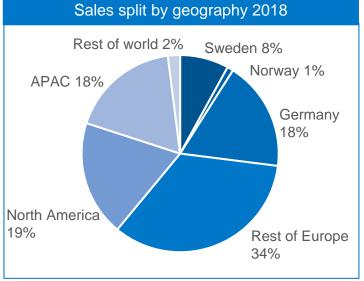
EBITA before acquisition costs and non-recurring items, MSEK ——EBITA margin, %

DEMOLITION & TOOLS





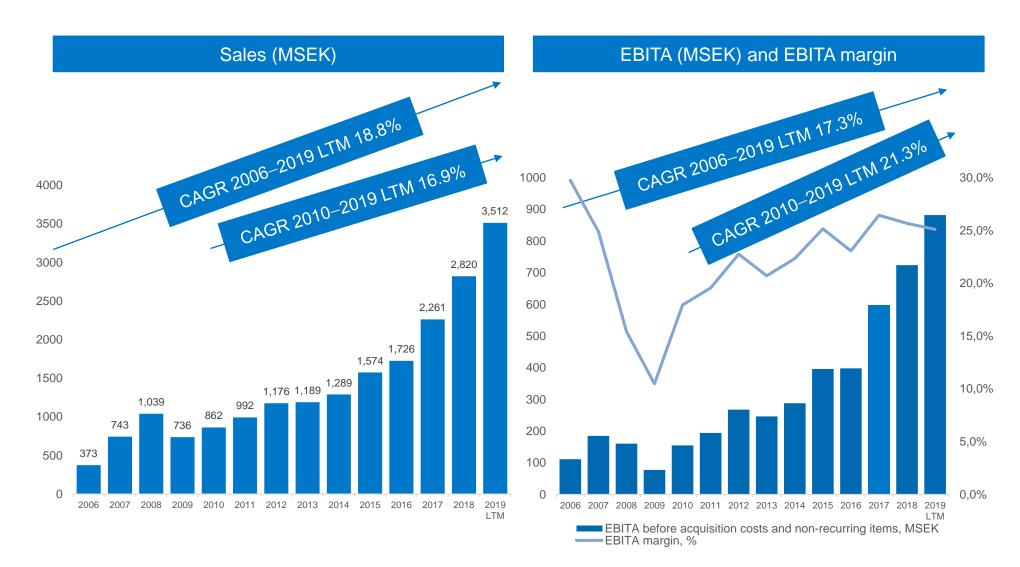




^{*}Before acquisition costs and non-recurring items **Excluding HQ costs

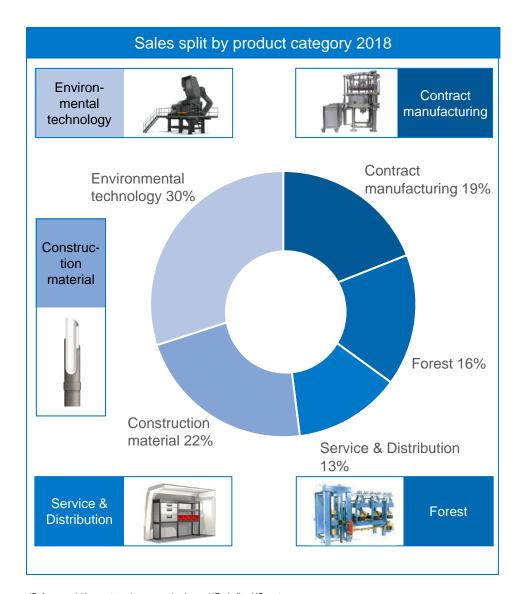
DEMOLITION & TOOLS FINANCIAL OVERVIEW

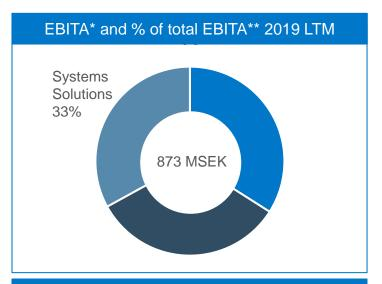


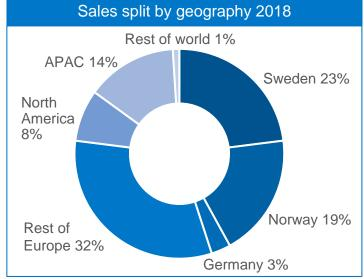


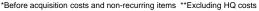
SYSTEMS SOLUTIONS





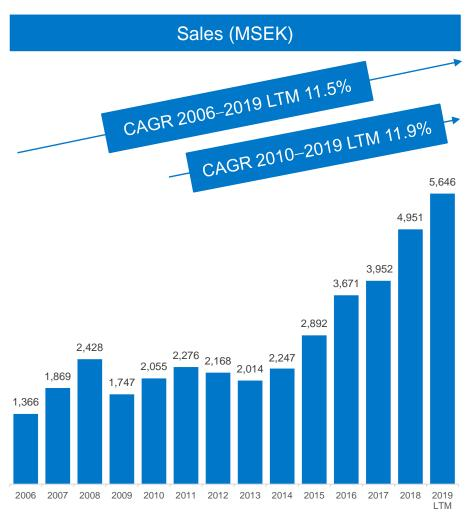


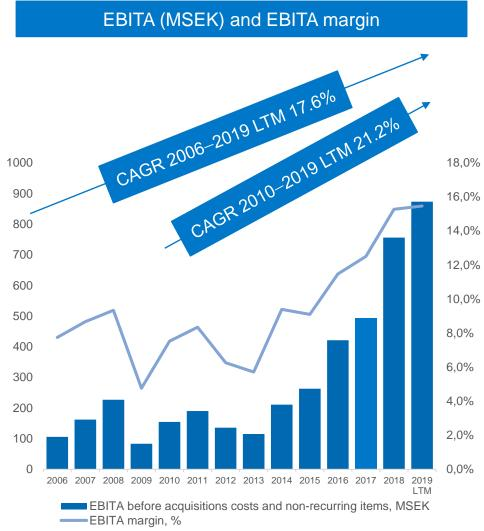




SYSTEMS SOLUTIONS FINANCIAL OVERVIEW

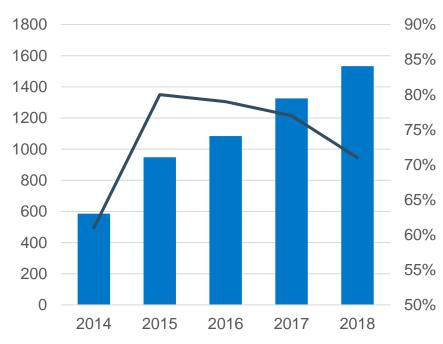




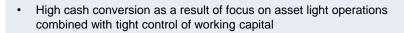


STRONG CASH FLOW GENERATION

Operating cash flow after tax, before investments



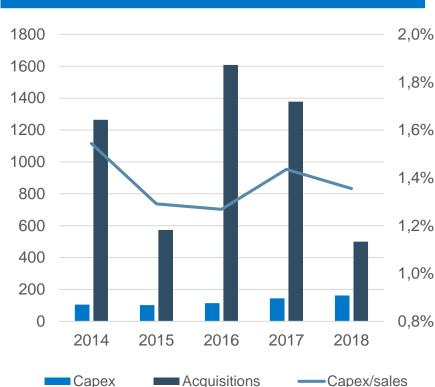
Operating cash flow after tax, before investments, MSEKCash flow conversion, %





² Refers to investments in tangible fixed assets

Capex and acquisitions²

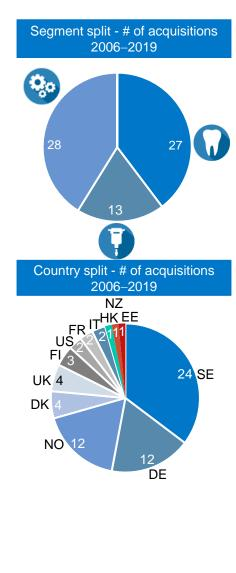


- Low required maintenance capex within the group
- Due to outsourcing of a large share of basic manufacturing, investments in subsidiaries with own production can be minimized



OVERVIEW OF ACQUISITIONS 2006–2012

Year	Company	Description	Туре	Country	Sales at acquisition	Total sales MSEK
	Darda	Producer of attachments for demolition robots	Demolition & Tools	Germany	MEUR 8	
2006	Dental Prime	Distributor of dental equipment and services	Dental	Finland	MEUR 3	132
	Elektronikprodukter i Järlåsa	Producer of high quality electronics	Systems Solutions	Sweden	MSEK 30	
	Hekotek	Producer of sawmill equipment	Systems Solutions	Estonia	MEUR 13	
	Kinshofer	Producer of tools for excavators and cranes	Demolition & Tools	Germany	MEUR 66	
	Oriola Dental	Distributor of consumables and equipment	Dental	Finland	MEUR 45	
2007	Plass Data Dental	Producer of IT-systems for dental clinics	Dental	Denmark	MDKK 7	1,328
	Proline	Relining of plumbing systems	Systems Solutions	Sweden	MSEK 120	
	Safe Dental	IT services to dental clinics	Dental	Sweden	MSEK 2	
	Zetterströms Rostfria	Producer of quality products in stainless steel	Systems Solutions	Sweden	MSEK 50	
	Endomark	Distributor of consumables and equipment	Dental	Sweden	MSEK 9	
2008	Tevo	Producer of interiors for vehicles	Systems Solutions	UK	MGBP 8	184
	XO Care Denmark A/S	Distributor of dental equipment and services	Dental	Denmark	MDKK 77	
	Aponox	Producer of tools for excavators and cranes	Demolition & Tools	Finland	-	
2009	Ellman Produkter	Distributor of consumables	Dental	Sweden	MSEK 43	53
	Interdental	Distributor of prosthetics	Dental	Norway	MSEK 10	
2010	ATC	Distributor of Brokk machines	Demolition & Tools	France	MEUR 5	48
	EDP	Distributor of consumables and equipment	Dental	Germany	MEUR 119	
0044	NETdental	Distributor of consumables	Dental	Germany	MEUR 20	4 400
2011	RF-System	Producer of tools for excavators and cranes	Demolition & Tools	Sweden	MSEK 80	1,460
	Wintech	Producer of high quality electronics	Systems Solutions	Sweden	MSEK 125	
2012	Ahlberg Cameras	Producer of camera systems for the nuclear industry	Demolition & Tools	Sweden	MSEK 73	73



OVERVIEW OF ACQUISITIONS 2014–2016

Year	Company	Description	Туре	Country	Sales at acquisition	Total sales MSEK
2014	MDH	Producer of dental prosthetics	Dental	Germany	MEUR 44	400
	Auger Torque	Producer of earth drills	Demolition & Tools	UK	MGBP 10	
	J.H. Orsing	Dental products	Dental	Sweden	MSEK 20	
	Preventum Partner	Accounting services & quality systems	Dental	Sweden	MSEK 10	
2015	Rapid Granulator	Manufacturer of granulators	Systems Solutions	Sweden	MSEK 300	485
	Sanistål interior for vehicles	Producer of interiors for vehicles	Systems Solutions	Denmark	MDKK 25	
	Smilodent	Dental products	Dental	Germany	MEUR 4.8	
	Top Dental	Manufacturer of disinfectants	Dental	UK	MGBP 3.4	
	Aqua Systems	Manufactures hydro-demolition robots	Demolition & Tools	Sweden	MSEK 60	
	Auto-Maskin	Diesel control units for marine use	Systems Solutions	Norway	MNOK 130	
	Cenika AS	Electrical equipment for low voltage	Systems Solutions	Norway	MNOK 160	
	Dens Esthetix	Prosthetics	Dental	Germany	MEUR 1.4	
	Design Dental	Imports and manufactures prosthetics	Dental	Denmark	MDKK 13	
2016	Endodonti products	Dental products	Dental	Sweden	MSEK 10	1,210
	Nordesign	Supplier of LED-lighting	Systems Solutions	Norway	MNOK 64	
	Parkell	Manufactures and sells dental consumables	Dental	USA	MUSD 29	
	Praezimed	Service of dental instruments	Dental	Germany	MEUR 2.5	
	Redoma Recycling	Producer of recycling machines for cables	Systems Solutions	Sweden	MSEK 25	
	TMC/Nessco	Supplier of marine compressors and spare parts	Systems Solutions	Norway	MNOK 525	

Majority of acquisitions have been add-ons to existing companies – but most continue to be operated autonomously

OVERVIEW OF ACQUISITIONS 2017

Year	Company	Description	Туре	Country	Sales at acquisition	Total sales MSEK
	Haglöf Sweden	Professional forest inventory instruments	Systems Solution	Sweden	MSEK 60	
	Hultdins	Manufactures tools for forest machines	Demolition & Tools	Sweden	MSEK 152	
	Silvent	Energy optimization and work environment	Systems Solutions	Sweden	MSEK 120	
	Solebee's	Attachments to excavators and skidsteer loaders	Demolition&Tools	USA	MUSD 11	
	Pro Optix	Equipment for the European fiber optic market	Systems Solutions	Sweden	MSEK 62	
	Perfect Ceramic Dental	Dental laboratory	Dental	China	MHKD 118 ¹	
2017	Hydal	Supplier of aluminium cabinets	Systems Solutions	Norway	MNOK 50	~1,000
	Fiberworks	Equipment for the European fiber optic market	Systems Solutions	Norway	MNOK 93	1,000
	Elit	Wholesaler of electric installations and power generation	Systems Solution	Norway	MNOK 38	
	CDL and Hohenstücken	Dental laboratories	Dental	Germany	MEUR 1.3	
	Blinken	Construction material	Systems Solutions	Norway	MNOK 124	
	Wachtel	Construction material	Systems Solutions	Germany	MEUR 2	
	Doherty	Excavator products	Demolition & Tools	New Zealand	MNZD 14	

OVERVIEW OF ACQUISITIONS 2018–2019

Year	Company	Description	Туре	Country	Sales at acquisition	Total sales MSEK
	Computer konkret	Software for dentists	Dental	Germany	MEUR 3.8	
	Spocs	Assembling and testing of electronic products	Systems Solutions	Sweden	MSEK 61	
	Dental Direkt - 3D Dental	Distributor of dental products	Dental	Norway and Denmark	MNOK 95 MDKK 25	
	Assets from Toolpack	Interior for service vehicles	Systems Solutions	Norway	MNOK 40	
2018	Flörchinger Zahntechnik	Dental laboratory	Dental	Germany	MEUR 1.7	~580
	Wexman	Professional workwear	Systems Solutions	Sweden	MSEK 46	
	Denterbridge	Dental laboratory	Dental	France	MEUR 9	
	Rhein 83	Dental manufacturer	Dental	Italy	MEUR 8	
	ERC Systems	Relining	Systems Solutions	Sweden	MSEK 20	
	Indexator Rotator Systems	Rotators for the forest industry	Demolition & Tools	Sweden	MSEK 300	
	Hammer	Hydraulic breakers	Demolition & Tools	Italy	MEUR 20	
2019	UK POS	Visual display solutions	Systems Solutions	UK	MGBP 12	~930
	Rustibus Worldwide	Marine equipment	Systems Solutions	Norway	MNOK 56	
	Ergopack	Mobile pallet strapping systems	Systems Solutions	Germany	MEUR 22	

FINANCIAL TARGETS

Growth in EBITA

- Organic growth in EBITA in excess of GDP growth in relevant geographies
- Acquisitions to add additional growth

EBITA/Capital employed¹

More than 50%

Net debt/EBITDA

• Normally in the range 2–3x

Dividend policy as % of net profit

• Distribute 30–50% of net profit

HIGHLIGHTS

Strong track record

- 13.4% annual sales growth rate 2006–2019 LTM
- 18.5% annual EBITA growth rate 2006–2019 LTM

Focus on profitability

· Good profitability is a prerequisite for sustainable growth

Strong market positions

 Strong market positions in the Nordic markets in the Dental segment (top 2–3) and Demolition & Tools segment (global #1)

Balance sheet target

Net debt/EBITDA in the range of 2–3X

Cash flow

- Diversification and cash flow focus support low cyclicality, Dental is essentially noncyclical
- Strong cash flow and deleveraging capabilities
- Low required maintenance capex within the Group

Ownership

 Carl Bennet largest shareholder (50.1% of capital and 68.9% of votes) and committed long-term owner

